







© 2024 AgriFutures Australia All rights reserved.

ISBN 978-1-76053-465-3 ISSN 1440-6845

Stage 6 Agriculture – Preliminary course Publication no. 24-020 Project no. PRO-017236

Farm case study: Australian chicken meat Student learning resource

This resource was produced by Primary Industries Education Foundation Australia (PIEFA) in collaboration with AgriFutures Australia and the Australian Chicken Meat Federation (ACMF). PIEFA's resources support and facilitate effective teaching and learning about Australia's food and fibre industries. We are grateful for the support of our industry and member organisations for assisting our research efforts and providing industry-specific information and imagery to benefit the development and accuracy of this educational resource.

While reasonable care has been taken in preparing this resource to ensure that information is true and correct, the Commonwealth of Australia, AgriFutures Australia, PIEFA and ACMF give no assurance as to the accuracy of any information in this resource. You must not rely on any information contained in this resource without taking specialist advice relevant to your particular circumstances. Schools and users of this resource are responsible for generating their own risk assessments and for their own compliance, procedures and reporting related to the use of animals, equipment and other materials for educational purposes.

The Commonwealth of Australia, AgriFutures Australia, PIEFA and ACMF expressly disclaim, to the maximum extent permitted by law, all responsibility and liability to any person, arising directly or indirectly from any act or omission, or for any consequences of any such act or omission, made in reliance on the contents of this publication, whether or not caused by any negligence on the part of the Commonwealth of Australia, AgriFutures Australia, PIEFA or ACMF.

The Commonwealth of Australia does not necessarily endorse the views in this publication.

This publication is copyright. Apart from any use as permitted under the *Copyright Act 1968*, all other rights are reserved. However, wide dissemination is encouraged. Requests and inquiries concerning reproduction and rights can be made by phoning the AgriFutures Australia Communications Team on 02 6923 6900 or emailing info@agrifutures.com.au.

Primary Industries Education Foundation Australia

Level 1, The Realm 18 National Circuit Barton ACT 2600

office@piefa.edu.au https://www.piefa.edu.au

AgriFutures Australia

Building 007, Tooma Way Charles Sturt University Locked Bag 588 Wagga Wagga NSW 2650

02 6923 6900 info@agrifutures.com.au www.agrifutures.com.au

AgriFutures Australia is the trading name for Rural Industries Research and Development Corporation (RIRDC), a statutory authority of the Australian Government established by the *Primary Industries Research and Development Act 1989.*

Research investments made or managed by AgriFutures Australia, and publications and communication materials pertaining to those investments, are funded by industry levy payers and/or the Australian Government.

Farm case study: Australian chicken meat | Student learning resource

Contents

This student learning resource contains eight sections of study that investigate different elements of Australian chicken meat production.

- 1. Overview of the main features of the enterprise
- 2. Management on the farm (calendar of operations)
- 3. Measures of performance
- 4. The supply chain
- 5. Sustainable practices
- **6.** Marketing the product
- 7. Technology and innovation
- 8. The agricultural workplace

Objectives and outcomes

Australian Chicken Meat Federation

The Australian Chicken Meat
Federation (ACMF) is the peak council
for participants in the chicken meat
industry in Australia. The ACMF
represents all elements of the industry,
including chicken growers and
processors, at the national level.

The ACMF represents members in matters including animal health, biosecurity, food standards and safety, animal welfare, sustainability, workforce, trade, and a range of other areas affecting the Australian chicken industry.

Additionally, the ACMF advocates for effective and strategic policy and standard setting, and supports the chicken meat industry on existing and emerging issues, providing members with tools to build and grow their businesses so they remain competitive and profitable.



AgriFutures Australia

AgriFutures Australia is one of 15 Research and Development Corporations (RDCs) that service the research, development and extension (RD&E) needs of Australian rural industries.

AgriFutures Australia represents the research needs for 13 rural industries by investing in RD&E that delivers real returns to farmers and producers, so they can thrive into the future. The 13 industries are chicken meat, rice, honey bee and pollination, ginger, tea tree oil, pasture seeds, export fodder, thoroughbred horses, kangaroo, buffalo, deer, goat fibre and ratite.

AgriFutures Australia also develops and delivers programs that respond to the specific workforce and leadership needs of those working in the Australian agricultural sector.



Students will develop:

- knowledge and understanding of the physical, chemical, biological, social, historical and economic factors that interact in agricultural production systems.
- knowledge, understanding and skills required to manage agricultural production systems in a socially and environmentally responsible manner.
- knowledge of, and skills in, decision making and the evaluation of technology and management techniques used in sustainable agricultural production and marketing.
- knowledge and understanding of the impact of innovation, ethics and current issues on Australian agricultural systems.

A student:

- **P1.1** describes the complex, dynamic and interactive nature of agricultural production systems.
- **P1.2** describes the factors that influence agricultural systems.
- **P 2.3** describes the farm as a basic unit of production.
- **P 3.1** describes the role of decision making in the management and marketing of agricultural products in response to consumer and market requirements.
- **P 5.1** identifies the role of associated technologies and technological innovation in producing and marketing agricultural products.



The farm as a production unit

Enterprises of a farm:

Physical and biological resources of a farm:

• Observe, collect and record information on the physical and biological resources of the farm, including soil, climate, vegetation, topography, water and infrastructure.

Farm management

The impact of consumers on production:

• Describe the effect of demand and the role of consumer trends on farm production.

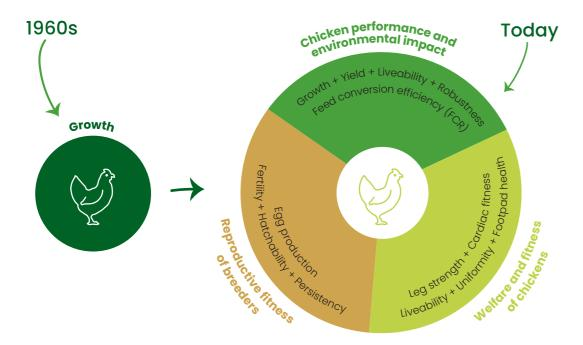
Genetic studies suggest chickens were initially domesticated about 8,000 years ago from a subspecies of red jungle fowl (*Gallus gallus*) found today in southwestern China, northern Thailand and Myanmar. By about 6000 BC, the Chinese were recorded as using chickens as a food source. Following their initial domestication, chickens were spread across South East and South Asia.

Domesticated chickens appeared in India by about 2000 BC and are thought to have spread from there to Africa soon after. This spread continued, mainly through the Iron Age, and chickens were taken through Russia across Europe. They also spread from China to Japan and Korea from about 300 BC to 300 AD.

Today's meat chicken, however, looks quite different from its wild ancestor – and quite different from modern laying chickens, which are bred specifically for egg production. The change in the focus of breeding programs has translated into real improvements in the health, fitness and robustness of today's modern meat chicken breeds.



A red jungle fowl in Thailand.



Evolution of breeding goals in the chicken meat industry.

In Australia, two hybrid meat chicken birds are mostly used: Ross and Cobb. To find out more about these strains, see:

- Breeding success together (Aviagen)
- Genetic progress to help feed the world (Cobb-Vantress)

There are currently more than 800 commercial meat chicken growers in Australia. Most grow chickens under contract to meat processing companies and are known as contract chicken growers; these producers grow 80% of Australia's meat chickens (Poultry Hub Australia, n.d.).



The farm as a production unit

The Australian chicken meat industry is an important agricultural sector, contributing significantly to the economy and employment across various sectors, including farming, processing, transportation and retail. As the most consumed meat in the country, chicken meets the dietary preferences of many Australians, offering a healthy, versatile and affordable protein source.

Research conducted by AgriFutures Australia showed that the chicken meat industry contributes about \$7.9 billion to the Australian economy and generates 58,000 jobs (Henderson, 2020), with demand for chicken meat increasing by about 3% per year.

Environmentally, chicken farming boasts a smaller footprint than other livestock industries due to its efficient feed conversion and reduced land use. Chicken waste (manure) is a valuable by-product used as a fertiliser in crop farming, contributing to sustainable agriculture practices.

The industry is also at the forefront of innovation, with advanced breeding

programs and a focus on sustainable practices. Responding to consumer demands, there is growing emphasis on free range and organic farming, and the industry is making strides in transparency, addressing concerns about animal welfare and production methods.

A successful farm production system, such as that used by the Australian chicken meat industry, relies on effectively integrating various components. Two of these are the physical and biological resources.

Physical resources refer to the tangible assets and environmental factors utilised in agricultural operations. These resources are non-living and are essential for the infrastructure and functioning of the farm.

Biological resources are living entities or materials derived from living organisms utilised in agricultural operations. These resources play a role in the production, protection and enhancement of agricultural yield.





Read the information below and complete the table by ticking whether each component is a physical or biological resource.

Soil

Soil quality can impact the growth of feed crops and the overall health of the farm environment. The soil on chicken meat farms should be well-draining to prevent waterlogging in outdoor areas. Proper waste management ensures that chicken manure, which is rich in nutrients, doesn't lead to soil or water contamination.

Climate

Temperature: Chickens have an optimal temperature range for growth. Too cold or too hot conditions can stress the birds, affecting growth rates and overall health.

Rainfall: Excessive rainfall can lead to muddy conditions, which can harm chicken health, especially if they have outdoor access. Proper drainage systems are essential.

Vegetation

Feed crops: Some chicken meat farms might grow their feed crops, like wheat or soybeans. The quality of these crops directly impacts the chickens' health, growth and production quality (specifications).

Natural vegetation: Farms practising free range or organic poultry farming might have paddocks with natural vegetation for chickens to forage, promoting natural behaviours.



Topography

Land slope: The slope of the land can affect drainage. Elevated areas are preferred for building chicken sheds and infrastructure to prevent waterlogging.

Land use: Flat areas might be used for building infrastructure, while slightly sloped areas can be used for free range activities or growing feed crops.

Water

Quality: Clean water is crucial for chicken health. Water sources should be free from contaminants.

Sources: Farms might rely on boreholes, dams or municipal water. Rainwater harvesting can also be an additional or primary source.

Usage: Apart from drinking, water is used for cleaning chicken houses and, in some cases, cooling systems in controlled environments.

Infrastructure

Chicken sheds: These can range from opensided sheds to fully controlled environments with temperature and humidity control.

Shed technology significantly contributes to producing a consistent number of quality animals for consumption.

Feed and water systems: Automated systems ensure consistent feed and water supply to the chickens.

Waste management

Proper infrastructure for handling and processing chicken waste (manure) is essential. This can be used as a fertiliser or sold as a by-product.

Factor	Physical resource?	Biological resource?
Soil		
Temperature		
Rainfall		
Feed crops		
Natural vegetation		
Land slope		
Land use		
Water quality		
Water source		
Water usage		
Chicken sheds		
Feed and water systems		
Waste management		



Read the following information about the components of an Australian chicken meat production system. Highlight the important components.

The Australian chicken meat industry, like many agricultural systems, is complex and involves numerous interactions and feedback loops. These definitions and examples provide a basic understanding of the components and dynamics of a system.

Agricultural system

Definition: An agricultural system is a set of interconnected components or units that together produce agricultural products through a series of processes.

Example: The entire chicken meat production process in Australia, from breeding to processing and distribution.

Inputs

Definition: Inputs are the resources or materials used in the production process.

Example: Feed, water, day-old chicks, electricity, labour and equipment.

Outputs

Definition: Outputs are the products or results of the production process.

Example: Processed chicken meat, chicken by-products (feathers and manure), and waste.

Boundaries

Definition: Boundaries define the system's limits or restrictions.

Example: The boundary of a chicken farm might be the physical limits of the property, its finances, or the knowledge and skills of the employees.

Subsystems

Definition: Subsystems are smaller systems within the larger agricultural system, each with its own inputs, processes and outputs.

Example: Components of a subsystem include:

Resources: Inputs like feed, water, electricity, equipment and infrastructure.

Plants: While a chicken meat farm primarily focuses on poultry, plants play a role in feed crops like soybeans and grains.

Animals: This primarily refers to the chickens but can also include other animals on the farm, such as pest-controlling birds or animals.

Microbes: These are the bacteria and other microorganisms that play roles in digestion, disease and waste decomposition.

Management: This encompasses the strategies, decisions and actions taken by the farm's operators to ensure efficient and profitable operations.

12

Processes

Definition: Processes are the series of actions or steps to achieve a particular end.

Example: Feeding, vaccination, temperature control and slaughtering are processes within the chicken meat production system.

Interactions

Definition: Interactions refer to the relationships and exchanges between components or subsystems.

Example: The quality of feed (input) can affect the growth rate of chickens (process) and the quality of the meat produced (output).

Feedback

Definition: Feedback is information about the output of a system that can be used to make adjustments to the system.

Example: If processed chicken meat is found to have a high fat content, this feedback might lead to changes in the feed composition or feeding processes.

Monitoring

Definition: Monitoring is the regular observation and recording of activities taking place in a system to ensure it operates efficiently.

Example: Regular health checks and weight measurements of chickens to ensure they grow at the desired rate and are disease-free.

These components are linked together in the production systems. A method of representing the connections can be shown by creating a systems diagram.





Using the information below and the content from (1), create a systems diagram showing the relationship between some subsystems on a farm.

Write the following headings inside the boxes: Resources, Animals, Plants, Microbes and Invertebrates, and Management. On each of the arrowed lines write an interaction between the two components.

Examples of subsystems on an Australian chicken meat farm include:

Resources and Plants: Feed crops require water, sunlight and soil nutrients. Equipment, such as tractors or harvesters, might be used to plant, maintain and harvest these crops.

Resources and Animals: Chickens need feed and water daily. Infrastructure like chicken coops or sheds provide shelter and controlled environments for the chickens. Electricity might be used for heating, lighting and automated feeding systems.

Animals and Microbes: Chickens have gut microbes that help them digest food. Harmful microbes can cause diseases, so biosecurity measures are essential. Beneficial microbes can be introduced to poultry through probiotics to enhance gut health.

Plants and Microbes: Soil microbes help break down organic matter, making nutrients available to feed crops. Some microbes can act as pathogens to plants, necessitating pest management.

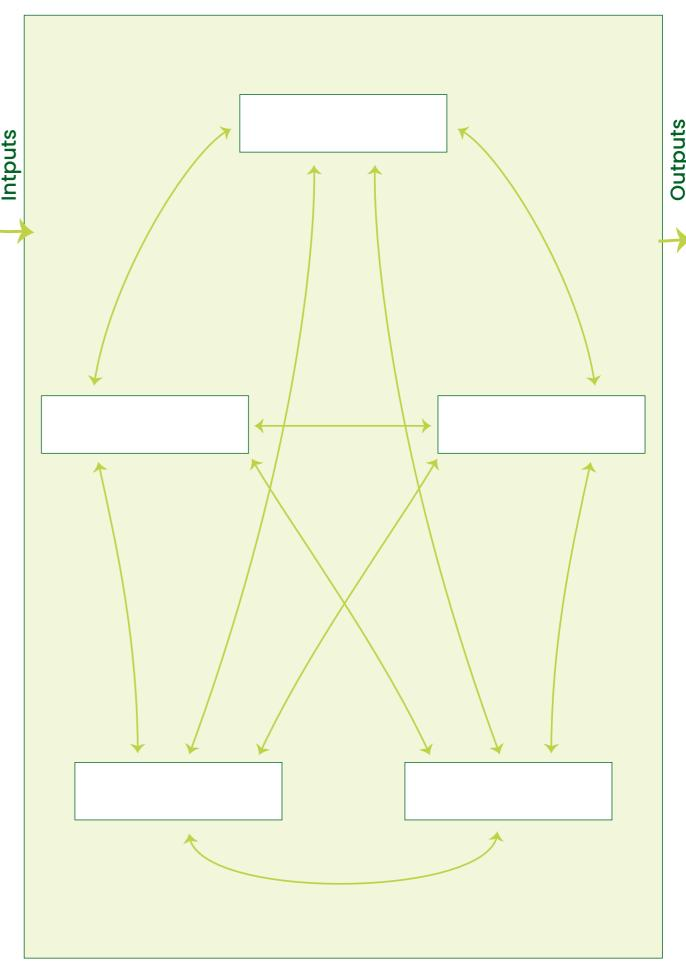
Management and Resources: Farm managers decide on the allocation and use of resources. Decisions about purchasing equipment, expanding infrastructure or investing in renewable energy sources fall under management.

Management and Animals: Decisions about breeding, culling, health interventions and selling are made by farm managers. Management strategies can influence the growth rate, health and overall yield of chickens.



Management and Microbes: Biosecurity measures, such as disinfection protocols, are implemented to control harmful microbes. Vaccination schedules might be decided based on microbial challenges.

Management and Plants: Decisions about which feed crops to grow, when to harvest and how to store them are made by farm managers. Pest and disease management in crops is also a managerial responsibility.



Boundary

17

4.5 At what age do chickens have access to the entire shed?



Click the link or use the QR code to view the video Answer the questions below



	video. Answer the questions below.	***	
	This is Aussie Ag: Higher Animal Welfare in Meat Chickens – Humans of Agriculture (21:18)		
			4.6 Describe some indicators of a happy and healthy bird.
4.1 How mu	ch chicken does an average Australian consume annually?		
4.2 Why did	the RSPCA invite the creators to visit chicken farms?		4.7 Why are daily inspections important in chicken farming?
4.3 What co	mmon myth about chicken farming has been debunked?		4.8 Explain the balance producers aim to achieve regarding food production.
4.4 Approxi	mately how many birds are housed in each shed at Inghams farr	n?	

4.9 How does Inghams ensure compliance with the RSPCA's standards?		4.12 What are some challenges of entirely free range farming?
	-	
	_	
	-	
	-	
	-	
4.10 Describe RSPCA's mission in relation to animal welfare.		4.13 What was the main objective of the team's visit to Olympic Farms?
	-	
	-	
	_	4.14 What is unique about the Hubbard birds introduced at Olympic Farm?
4.11 Mby it is increased to a sintain good in deep conditions for chickens?		
4.11 Why it is important to maintain good indoor conditions for chickens?		
	-	
	-	4.15 How does Daniel Blakemore, the manager of Olympic Farm, start his day?
	-	

4.16 Why is it important for chickens to access outdoors in a free range system?	4.19 How do consumer preferences impact the taste and texture of chicken meat?
4.17 How does Baiada prioritise animal welfare in its production?	4.20 Why is collaboration important in the chicken industry supply chain?
4.18 Identify the factors that influenced the introduction of Hubbard birds in Australia.	4.21 What are the benefits and challenges of indoor conditions vs free range for chickens?





The table below summarises the definitions and examples of physical and biological resources on a farm.

Using the information you have learned from questions 1-4, complete the following table by providing three examples of physical and biological resources that can be viewed in the video segment.

	Physical resources	Biological resources
Definition	Physical resources refer to the tangible assets and environmental factors utilised in agricultural operations. These resources are non-living and are essential for the infrastructure and functioning of the farm.	Biological resources are living entities or materials derived from living organisms utilised in agricultural operations. These play a role in the production, protection, and enhancement of agricultural yield.
Examples	Land: The ground or terrain where crops are grown or animals are raised. Water: Rivers, dams, tanks or boreholes provide water for irrigation, livestock and other farm operations. Climate: The weather conditions, including rainfall, temperature and sunlight, that influence crop growth and animal wellbeing. This may be a controlled environment in a chicken production system. Buildings and infrastructure: This includes sheds, storage facilities and other structures. Machinery and equipment: Tractors, harvesters and other tools used for various farming activities. Energy: This can be electricity from the grid or renewable energy sources, such as solar panels, or fuel for machinery.	Crops: The plants that are cultivated for food, fibre, medicinal purposes or other uses. Livestock: Animals raised for meat, milk, wool or other products. Soil microorganisms: Beneficial bacteria, fungi and other microbes that enhance soil fertility and assist in breaking down organic matter. Beneficial insects: Insects like bees, which aid in pollination, or ladybugs, which act as a natural predator to harmful pests. Seeds: Used for planting and propagating crops. Biopesticides: Natural agents, such as certain bacteria or fungi, used to control pests. Genetic material: This can be improved seed varieties or breeds developed for better yield, disease resistance or other desirable traits.
Example 1		
Example 2		
Example 3		

References

AgriFutures Australia. (2022). **AgriFutures Chicken Meat Program RD&E Plan 2022-2027**. https://agrifutures.com.au/wp-content/uploads/2023/02/22-117.pdf

Australian Chicken Meat Federation. (2017). **Our product**. https://www.chicken.org.au/our-product/


Aviagen. (2023). **Breeding success together**. http://www.aviagen.com

Cobb-Vantress. (n.d.). Genetic progress to help feed the world. https://cobbgenetics.com/

Humans of Agriculture. (2023). **This is Aussie Ag: Higher Animal Welfare in Meat Chickens**. https://www.youtube.com/watch?v=DuJxrkLmdc8

McGahan, E., Wiedemann, S. and Galvin, G. (2021). **Planning and environment guideline for establishing meat chicken farms: Guide 1 – Assessment guide**. AgriFutures Australia. https://agrifutures.com.au/wp-content/uploads/2021/12/21-080.pdf

Poultry Hub Australia. (n.d.). **Meat chicken (broiler) industry**. https://www.poultryhub.org /production/meat-chicken-broiler-industry





Farm management


The role of the farm manager:

- Construct a calendar of operations for an enterprise production cycle.
- · Identify problems associated with production on the farm.

Decisions made by the farm manager:

• Suggest factors a farmer considers when making farm management decisions.

A calendar of operations provides a structured framework for managing various aspects of chicken meat farming in a production cycle. It aids in planning, decision making, productivity optimisation and ensuring regulatory compliance, ultimately contributing to the overall success and efficiency of the farm.





Click the link or use the QR code to view the video to observe how chicken producers Sue and Andy manage their farm and daily tasks during a typical production cycle.



A day in the life of a chicken meat farmer – Australian Chicken Meat Federation (8:26)



Read and highlight the text below, exploring the changes occurring to chickens on a commercial chicken farm each week as they grow, the key decisions made by farm managers and their workers, and the tasks they undertake each week during the production cycle.

Use different coloured highlighters to identify specific information. Choose one colour for the changes occurring to the animals and their changing needs, and another for the activities of the people on the farm.

The process of raising and processing meat chickens in Australia involves several stages and various activities to be carried out on farms to ensure the health, welfare and growth of the chickens for a successful production cycle. The farmer or farm manager plays a pivotal role in ensuring the conditions the chickens experience are optimal. They oversee and manage various aspects of the farm to ensure efficient and profitable chicken meat production.

Commercial chicken farming is dynamic; the chickens' needs and the workers' activities change each week as part of the production cycle.

Note that the number of days of chicken development can vary slightly depending on the breed, management practices on the farm and market requirements.

Prior to the arrival of chicks on rearing farms

Fertile eggs from breeder farms are sent to a hatchery, where they are placed in racks on shelves, sprayed to kill any bacteria or viruses on the eggshell (if they haven't already been fumigated at the farm), and held in a cooled storage room until incubation.

Incubation doesn't need to commence immediately, and fertile eggs can be held in storage, usually for no more than a week, before entering the incubation process.

This allows hatching to be planned to meet future day-old chick needs.

Incubation lasts 21 days and mimics the natural conditions a hen would provide for the proper development of the chicken embryo inside the egg.



Preparation of the barn (week prior to the arrival of chicks)

Before the scheduled arrival of a new batch of day-old chicks on their farm from the hatchery, farm workers have a number of tasks or operations to carry out in preparation. These include:

- Cleaning the barn and all equipment, including feeding pans and drinking systems.
- Spreading a layer of bedding material (litter), such as sawdust, wood shavings or rice hulls, across the entire barn floor.
- Dropping feeders and waterers to the correct height for baby chicks.
- Checking all feed and water systems to ensure they are functioning correctly and not leaking.
- Preheating the barn to the correct temperature for baby chicks – a minimum of 32 °C. It's important that not just the air in the barn has been heated to the correct temperature – there must have been sufficient pre-heating time to allow the bedding material/litter to warm up.
- Putting down 'chick paper' underneath feeders, where a small amount of feed is spread. This facilitates chicks to find food as quickly as possible after arrival.



Hatching (day 0)

After hatching, chicks are graded and checked to confirm they are fit enough to go to the farm. They may be vaccinated for diseases, such as infectious bronchitis, Newcastle disease and Marek's disease.

The chicks are counted and transported from the hatchery to meat chicken farms, usually in ventilated chick boxes in specially designed, air-conditioned trucks.

Although the remains of the yolk sac that is absorbed into the chick's abdomen at hatching contain sufficient nutrients and moisture to sustain the chick for at least 72 hours, it is important that chicks stay warm and receive feed and water as soon as possible after hatching.



Brooding or starting phase (days 0-14)

Day-old chicks are delivered to the farm, unloaded in their chick trays or boxes from the delivery truck, and placed in a barn with a controlled temperature, ventilation and lighting.

They may initially be confined to a smaller section of the barn (the 'brooding area'), which is one-quarter to one-third of the entire floor area. This assists in providing supplementary heating from gas heaters or heat lamps. Extra feed pans and water dispensers are provided in the brooding area, and bedding may be partly covered with paper to stop dropped feed from getting into bedding and spoiling.

Both male and female chicks are reared as meat chickens, and are typically grown together in the same barn.

Chicks are provided with clean water and starter feed. During the first 24 hours on the farm, husbandry checks are performed every few hours.

Chicks are monitored and inspected regularly by observing their behaviour to ensure they are comfortable and are eating, drinking and behaving normally. Any chicks that have died are removed, and ventilation and temperature are monitored to ensure optimum conditions.

Shed temperature, humidity, air quality and moisture levels in the litter are managed by altering ventilation.

The brooding period typically lasts for about two weeks, during which chicks are closely monitored, and their health and growth are managed.

As the chickens grow, they need less heat to keep warm, so the temperature of the barn is gradually lowered by about 0.5 °C each day after the first two days until it reaches 21-23 °C at 21 days. The farmer aims to maintain barn temperatures within this range.

On free range farms, farm managers make the decision to allow chickens access to the range during the day when they are fully feathered.

Growing and finishing phase (days 15 to 30-65)

Chickens continue to be provided with ample water and fed a balanced diet that supports their rapid growth.

Farmers check feeders and drinkers to ensure they are functioning correctly and not leaking.

Shed temperature, humidity, air quality, and moisture levels in the litter are managed by altering ventilation.

Throughout the rearing period, the farmer checks their flocks regularly to monitor health and progress, remove any dead birds, and cull any severely sick or injured birds so they do not suffer. The farmer records the chickens' health, growth and behaviour so that any emerging disease or other problem can be identified rapidly and acted upon.

Monitoring and management practices focus on feed consumption, weight gain and overall flock health.

As the chickens approach market weight, they enter the finishing stage. Feed rations may be adjusted to optimise growth and meat quality. Finisher rations are fed to chickens.

This stage can vary in duration depending on market requirements, with some chickens reaching processing weight at about day 49, while others may take longer.



Harvesting (days 30-65)

In Australia, it is usual practice for a percentage of chickens to be harvested for processing on several occasions. This practice is called 'thinning out' – sometimes 'partial depopulation' or 'multiple pickups' – and may be done up to five times depending on the chicken company's market requirements for different-sized chickens. Thinning out barns allows more space for the remaining birds and helps manage optimal barn temperature and air and litter quality. The first harvest might occur as early as 30-35 days and the last at 55-65 days.

Chickens are often harvested at night as it is cooler and the birds are more settled. They are generally picked up by specialised contract 'pick-up' crews under low lighting conditions so that they are calm and easy to handle.

Chickens are usually caught by hand and placed into plastic crates or aluminium modules designed for good ventilation and protection from bruising during transport.

The crates they are collected into are then handled by forklift equipment and loaded onto trucks for transport to the processing plant.

Processing (days 30-65)

Once the chickens have reached the desired market weight, they are ready for processing.

On the day of processing, the chickens are humanely slaughtered and prepared for distribution and sale.

Processing can occur at an on-farm facility or a dedicated processing plant.

Cleaning of the barn (the week following removal of chickens)

When all the chickens have been removed from the barn, it is cleaned and prepared for the next flock of chickens.

The next flock generally arrives in one to two weeks, allowing downtime in which the barn can be cleaned and prepared for the next flock. The break between consecutive flocks also reduces the risk of common ailments being passed between flocks as many pathogens die off.

Many farms undertake a full cleanout of the barn after every flock. This includes removing used bedding (referred to as litter), brushing floors, scrubbing feed pans, cleaning out water lines, scrubbing fan blades and other equipment, and checking rodent bait stations. The floor bases are usually rammed earth or cement, and because low water volumes are used, there is little water runoff.

On other farms, a partial cleanout of the barn is done after each flock, which might include treating the old bedding by partial composting before re-spreading and/or topping up fresh bedding material, and cleaning and sanitising equipment. In such cases, a full cleanout is done after every second or third flock of chickens.

The barn is often disinfected after cleaning, using low volumes of disinfectant, which is sprayed throughout.

An insecticidal treatment may be applied in areas where insects, such as beetles, are a problem and could threaten the next flock. Disinfectants and insecticidal treatments must be approved by the Australian Pesticides and Veterinary Medicines Authority as safe and fit for use in chicken barns.

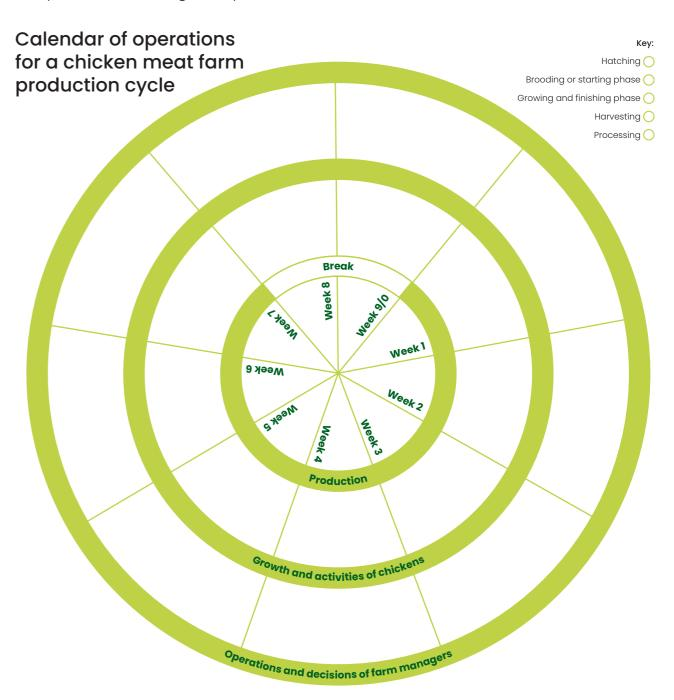


Use the information in the video and the highlighted text to complete a calendar of operations for a typical chicken meat farm production cycle.

Use the template below to draw a calendar of operations on A3 or butcher's paper. Write the changes occurring to the animals as they grow and their changing needs in the inner segments. Write the operations carried out by the workers on the farm in the outer segments.

Note that the number of days of chicken development can vary slightly depending on the specific breed, management practices on the farm and market requirements. For this activity, assume the chickens are kept on farm for seven weeks before processing, with a two-week break between production cycles.

Often, a calendar of operations for a farm outlines the processes and procedures that occur on the farm over a calendar year, i.e. 12 months.





Discuss whether it would be suitable to utilise a traditional calendar of operations for Australian chicken meat farms with the operations divided into months and seasons. Justify your answer.

	The state of the s		



Work in pairs to develop a series of questions (at least one per week of the production cycle) that the producer would ask themselves or other workers before deciding whether or not to undertake a certain course of action.

For example: Week 0 — Question: Is the temperature of the shed and litter or bedding 32 °C? Course of action: If yes, the decision would be made that the shed is suitable for the arrival of day-old chicks, and they could be delivered and released into the shed. If no, the decision would be made that the shed is not suitable for the arrival of day-old chicks, and they must only be delivered and released into the shed once the temperature is correct.


Week 1		
Question:		
Course of action:		

Week 2	,	Week 4
Question:		Question:
Course of action:		Course of action:
Week 3	,	Week 5
Question:		Question:
	•	
Course of action:		Course of action:
Course of action:		Course of action:
Course of action:		Course of action:
Course of action:		Course of action:
Course of action:		Course of action:
Course of action:		Course of action:
Course of action:		Course of action:
Course of action:		Course of action:
Course of action:		Course of action:

Week 6		Week 8
Question:	_	Question:
	_	
	-	
Course of action:		Course of action:
Course of action.	-	Course of action.
	-	
	_	
	-	
	-	
	-	
Week 7		Week 9
Week 7 Question:		Week 9 Question:
Question:	-	
Question:	-	Question:



Consider problems that may impact the productivity of chicken farms, such as disease, feed contamination or water contamination, and when they might occur. Using sticky notes as 'flags', label the calendar of operations with problems that might occur during the production cycle and how they can be managed.







Use the link to view the interactive simulator. Read the instructions and study the three graphs at the bottom of the page. Adjust the temperature, lighting and crude protein levels for a chicken at each week of development to obtain optimum conditions for the growth and welfare of meat chickens.

Chicken Growth Simulator – Poultry Hub Australia

References

Australian Chicken Meat Federation. (2019). **A day in the life of a chicken meat farmer**. https://www.youtube.com/watch?v=Wkht0q4VzBo


Australian Chicken Meat Federation. (2023a). Careers. https://chicken.org.au/our-industry/careers/

Australian Chicken Meat Federation. (2023b). **What makes chicken Australia's favourite meat?** https://chicken.org.au/our-product/australian-chicken-meat/

Poultry Hub Australia. (n.d.-a). **Chicken Simulator**. https://www.poultryhub.org/education/resources/chicken-simulator

Poultry Hub Australia. (n.d.-b). **Meat chicken (broiler) industry**. https://www.poultryhub.org /production/meat-chicken-broiler-industry

Poultry Hub Australia. (n.d.-c). **Meat chicken farm sequence**. https://www.poultryhub.org/production/ /meat-chicken-broiler-industry/meat-chicken-farm-sequence



Farm management

The role of the farm manager:

- Describe methods of agricultural record keeping.
- Identify various measures of performance, including gross margins, yield, and profitability.

Record keeping is a crucial aspect of modern agriculture and essential for Australian meat chicken farms. It involves systematically documenting various aspects of farm operations and management to track performance, ensure compliance with regulations such as biosecurity measures, care for the environment, improve sustainability and make informed management decisions, which is vital for economic success.



40



Read and highlight the following information on the data that Australian chicken meat farm managers commonly keep.

Stocking records

These records include the number of chicks or chickens brought onto the farm, their breed, the date of arrival of day-old chicks and any other animal movements. These records help to monitor growth and development, and enable tracking through the production cycle.

Feed records

Maintaining records of feed consumption, including the types of feed (starter, grower, finisher) and quantities, is critical for optimising feed efficiency, ensuring proper nutrition and managing feed costs.

Health records

These records detail vaccinations, any required medications, and disease outbreaks if they occur. Regularly monitoring the flock's health helps identify potential issues early and allows implementation of appropriate biosecurity measures if necessary.

Environmental records

These records track shed conditions – the temperature, humidity levels and air quality within the chicken shed. Maintaining optimal shed conditions is vital for bird welfare and production efficiency.

Mortality records

Records of bird mortality are essential for identifying potential health issues.

Tracking mortality rates helps assess flock performance and identify areas for improvement. According to Poultry Hub Australia (n.d.), "over the life of the broiler flock, only about 4% of chickens are lost, and these are through natural causes or culling".

Processing records

Details of birds sent for processing, including dates and quantities, are recorded to keep track of production volumes and enable producers to calculate yields and margins.

Biosecurity records

These records document the biosecurity measures taken to prevent disease introduction and transmission. They include visitor logs (contractors, service people, veterinarians), cleaning and disinfection schedules, rodent control measures, movement of spent litter, and quarantine records.

Labour or employee records

Farms keep records of employee training, work hours and tasks performed to ensure and maintain a skilled and organised workforce.

Financial records

Farms maintain financial records to track income and expenses related to chicken production. This helps them evaluate the operation's performance and profitability, and enables them to plan for future investments.





Read and highlight the information below on digital agricultural record-keeping methods.

Digital records of agricultural record keeping

Farm managers on Australian chicken meat farms use various methods to record and keep data accurately and efficiently. While some traditional pen-and-paper methods, such as logbooks or record sheets, are still used to write down information during daily checks and activities, modern technology has introduced digital solutions that improve and streamline the record-keeping process.

Spreadsheets

Many producers use spreadsheet software like Microsoft Excel or Google Sheets to create and maintain records. They can customise templates for various records, such as feed consumption, health, mortality and production data. Spreadsheets offer flexibility, data analysis capabilities and ease of sharing among staff members.

Specialised farm management software

These platforms cater specifically to the needs of chicken meat processors and provide integrated solutions for various record-keeping aspects, including flock management, feed tracking, and health and welfare parameters. Chicken meat growers utilise shed controllers, which control shed ventilation and lighting, as well as record temperature and humidity. This software often has user-friendly interfaces and cloud-based storage for easy access and collaboration.

Data loggers and sensors

Modern chicken sheds are equipped with data loggers and sensors that automatically collect environmental data, such as temperature and humidity. These devices continuously record the conditions within the shed, allowing farm managers to monitor and analyse the data in real time.

Mobile apps

Mobile apps designed for farm management are gaining popularity. These apps run on smartphones and tablets, enabling farm managers to record data while working in the field. They offer convenience, especially when recording data on the go. A current project is to develop a farm visitor biosecurity risk assessment solution, which will be made available through users' mobile phones, tablets and desktop computers. With the software, producers will be able to assess the biosecurity risk of all visitors to their properties, including staff, delivery drivers, contractors, government staffers and members of the public, creating a system of record for declarations made and conditions of entry provided.

Barcode scanners

Some farms use barcode scanners to track bird movement and manage inventory. This technology helps streamline data entry and reduces the risk of errors.

Cloud storage and back-up

To ensure data security and accessibility, many farm managers use cloud-based storage solutions. This protects digital records from loss due to hardware failures and allows access from computers, laptops, phones and tablets.

Integration with processing plants

As most Australian chicken meat farms are part of vertically integrated supply chains, many have systems that integrate with processing plants. This allows for the seamless transfer of data on bird weights, feed conversion ratios and other production metrics from the farm to the processor.



In pairs, choose one of the methods of digital record keeping on chicken farms and write one page of notes that could be used to pitch to a farm manager currently using pen and paper records to convince them to switch to digital record keeping.

Describe the inefficiencies and complexities associated with manual record-keeping processes.


Highlight the potential environmental and financial consequences of inaccurate or incomplete record keeping.

Consider how the chosen digital record-keeping method will improve upon the current manual method.

Explain how digital record keeping will cater to farm managers' specific needs and 'pain points', and make their record-keeping tasks more efficient and effective.

For example, write notes to give a well-researched and compelling case as to why Microsoft

Excel spreadsheets are excellent tools to track feed consumption, or why using a mobile app to record stocking, mortality or feed data is recommended.





Join another pair to make a group of four and use the notes to pitch to them, as the farm manager, on why they should consider switching to your chosen method of agricultural record keeping. Provide two to three reasons why their pitch was compelling and one way they could improve.



Read the information below on the financial measures of performance on chicken meat farms.

Financial record keeping – gross margin and profitability

Ensuring farm profitability is one of the most important tasks for every farm manager or owner. Being profitable means the farm is generating enough money to pay employees and bills, repay loans, allow for investment in technology, genetics and management practices that improve productivity, and provide the farmer with enough earnings to make a living. Commercial farming must be profitable.

To improve farm profitability in an increasingly competitive and changing market, producers must understand their profit and know how to change management practices to improve profitability.

Several calculations can be used to measure and analyse profitability. One of these is gross margin (also known as the enterprise budget), which is used to measure and compare the performance of individual enterprises, not whole-of-farm performance.

Gross margin = Enterprise income - Variable costs

Gross margin is a financial measure representing the difference between the gross (total) income generated from sales of goods or services and the variable costs incurred in achieving it. It does not include fixed or overhead costs that relate to the whole farm, such as depreciation, interest payments, rates or permanent labour. Gross margin budgets are intended to provide a guide to the relative profitability of similar enterprises and an indication of management operations involved in different enterprises (Department of Primary Industries, 2017).

Enterprise income refers to the total sales revenue an enterprise generates from selling its products or services. **Variable costs** are specific to an enterprise and include the direct costs associated with producing or providing the goods, products or services, such as raw materials, labour and processing expenses.

Fixed or overhead costs affect the whole farm and are not specific costs for an enterprise type, so cannot be included in an enterprise's gross margin. Costs such as marketing, maintenance and repairs, costs of finance, and research and development expenses are fixed costs and not included in gross margin calculations.

Gross margins are useful as they allow the performance and financial position of different enterprises to be compared.

The gross margin is a critical measure for chicken meat producers as it helps them assess the efficiency of their production processes and can provide insight into the strengths and weaknesses of the enterprise. A higher gross margin indicates the business is producing its goods at a lower cost than it sells them for, which generally means better profitability. On the other hand, a lower gross margin may indicate that the company's production costs are relatively high compared to its revenue, which could be a concern for its overall financial health, profitability and competitiveness.

The gross margin represents the **initial profit** before factoring in other operating costs or expenses.

46



Complete the table by ticking whether each measurable aspect of production on a chicken meat farm would be considered revenue, fixed cost or variable cost. Use the last column to tick whether the aspect would be used to calculate the gross margin.

Measurable aspect of production	Fixed cost?	Variable cost?	Revenue?	Used for margin?
Sale of mature animals				
Replacement chicks				
Feed				
Litter				
Permanent labour				
Vaccines and medications				
Electricity				
Water rates				
Cleaning and disinfection of sheds				
Slaughter				
Depreciation of the building				
Machinery/technology depreciation				
Maintenance of the building				
Machinery/technology maintenance				
Interest rates				
Council rates				



Predict what would happen to the gross margin and potential profitability if the cost of grain increased significantly over a short period of time while all other costs and total revenue remained relatively stable.

48

Agricultural yield – a measure of performance

In agriculture, yield is a measurement of the amount of crop grown or the amount of product (chicken meat, wool, milk) produced per unit area of land.

The agricultural yield for Australian chicken producers varies depending on the type of production system (conventional, free range, organic), management practices and other factors, such as the genetic predisposition of the chickens. The yield is measured in terms of the weight of meat produced per chicken, in kilograms.

The yield can be relatively high in conventional production systems that focus on efficient meat production. On average, a meat chicken in Australia can yield 1.9-3.5 kg of meat at the time of processing, usually at five to seven weeks of age.

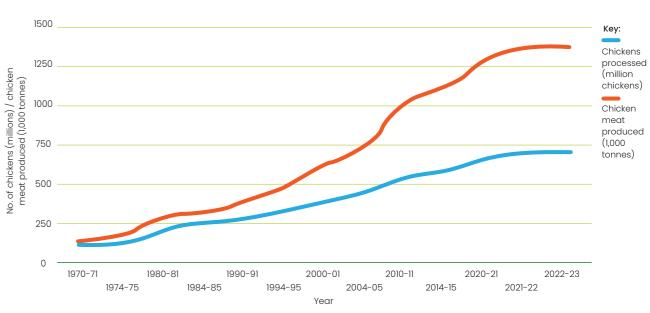
Yields for free range and organic chickens typically differ due to differences in growth rates, space requirements for the chickens, the feed composition and the genetic predispositions of the chickens.

A chicken meat producer measures their total yield by multiplying the average yield per chicken by the number of chickens produced on the farm over a year.



Chicken production in Australia is also measured annually. Observe the graph representing how chicken production in Australia has changed over time. Use the link to scroll over the points in the graphs and obtain specific data points for answers.

Facts and Figures – Australian Chicken Meat Federation



Chicken production in Australia

8.1 Describe the trend shown by the blue line indicating the number of chickens processed over time.		8.5 Propose why th	e chicken meat industry in Australia has the trend shown in question 8.3.
8.2 Describe the trend shown by the red line indicating the amount of chicken meat produced over time.	,		
			8.6 Click the link or use the QR code to read the information about common misconceptions about the industry.
8.3 Describe the trend shown by comparing the two lines.			Animal health FAQs – Australian Chicken Meat Federation Does this change your answer to question 8.5? Explain your answer.
8.4 Recall what occurred in 2020-21 and 2022-23. Consider how this would have affected this data.			



Consumers purchase whole chickens in various sizes in supermarkets, chicken shops and other retail outlets. Explain why this is the case.

References

Australian Chicken Meat Federation. (2023a). **Animal Health FAQS**. https://chicken.org.au/faqs/animal-health-faqs/

Australian Chicken Meat Federation. (2023b). **Facts and Figures**. https://chicken.org.au/our-product/ /facts-and-figures/

Cobanoglu, F., Kucukyilmaz, K., Cinar, M., Bozkurt, M., Catli, A. U. and Bintas, E. (2014). **Comparing the profitability of organic and conventional broiler production**. Brazilian Journal of Poultry Science, 16(1), 89–95. https://doi.org/10.1590/S1516-635X2014000100013

Department of Primary Industries. (2017). **About gross margin budgets**. https://www.dpi.nsw.gov.au /agriculture/budgets/about

Poultry Hub Australia. (n.d.). **Nutrition requirements of meat chickens (broilers)**. https://www.poultryhub.org/all-about-poultry/nutrition/nutrition-requirements-of-meat-chickens-broilers

Poultry Hub Australia. (n.d.). **Meat chicken (broiler) industry**. https://www.poultryhub.org /production/meat-chicken-broiler-industry



Farm management

The role of the farm manager:

- Construct a calendar of operations for an enterprise production cycle.
- Identify problems associated with production on the farm

Decisions made by the farm manager:

• Suggest factors a farmer considers when making farm management decisions

The supply chain refers to the entire process of producing, processing, distributing and delivering food products, from the initial production stage to the end consumer. It involves a series of interconnected steps to ensure a continuous flow of food products for Australian and overseas consumers.

An understanding of the Australian chicken meat supply chain and knowledge about the industry, including sustainable food production, means consumers are informed and empowered, and are aware of career opportunities in the industry.



Brainstorm the processes involved (supply chain) to bring meat chickens (broilers) on a farm to the tables of Australian consumers. Working in groups of two or three, record your ideas below on butcher's paper or using a whiteboard.



Click the link or use the QR code to view the source video. Add any additional steps or processes to the brainstorm notes from question 1.

Tastes Like Chicken – Behind The News (3:58)





Consider the steps or processes that must have occurred prior to the meat chickens (broilers) arriving on a farm. Where did they come from? How did they arrive in Australia? Do these steps need to be included in the supply chain? Add these to the brainstorm notes if necessary.



Conduct further research into the Australian chicken meat supply chain using the following links or QR codes.







How is chicken produced in Australia?



Use the information from the brainstorm and further research to draw a final flowchart that shows the entire supply chain, from egg to consumer. Present the flowchart to the class or to members of a small group.







Extension activity: Create a series of cards (playing card size) for each step in the supply chain, as well as a range of arrow cards. Use these cards to create an Australian chicken meat supply chain sequence. When creating the cards, include information on each step or process, as well as a relevant image.



Read the text and click the links or use the QR codes to view various career opportunities in the Australian chicken meat and poultry industries.

57

<u>Career Stepping Stones Posters – Career Harvest</u> (choose *Stepping stones in and out of poultry*)





Industry careers – Australian Chicken Meat Federation

Careers in the Australian chicken meat supply chain

The Australian chicken meat industry offers a wide range of career opportunities across various sectors of the supply chain. More than 40,000 people in metropolitan and regional Australia are employed in the industry, in diverse roles.

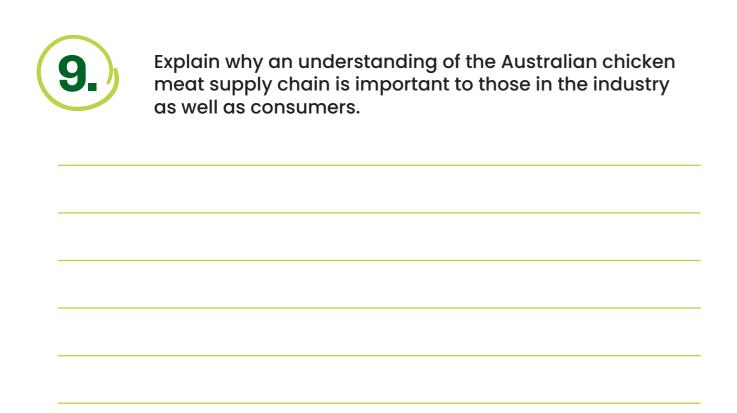
Careers include farm managers, animal nutritionists, veterinarians, hatchery technicians, processors, quality control specialists, logistics managers, marketers and sales representatives. Careers in the industry can range from entry-level positions to specialised roles requiring technical expertise, as well as corporate jobs in agribusiness. These careers contribute to the efficient operation of the supply chain, ensuring the production, processing and distribution of chicken meat drives and achieves consumer demand.







Identify 10 careers in the chicken meat supply chain. Annotate your supply chain flowchart using a different colour (e.g. red) to show where in the supply chain the identified careers are relevant.



References

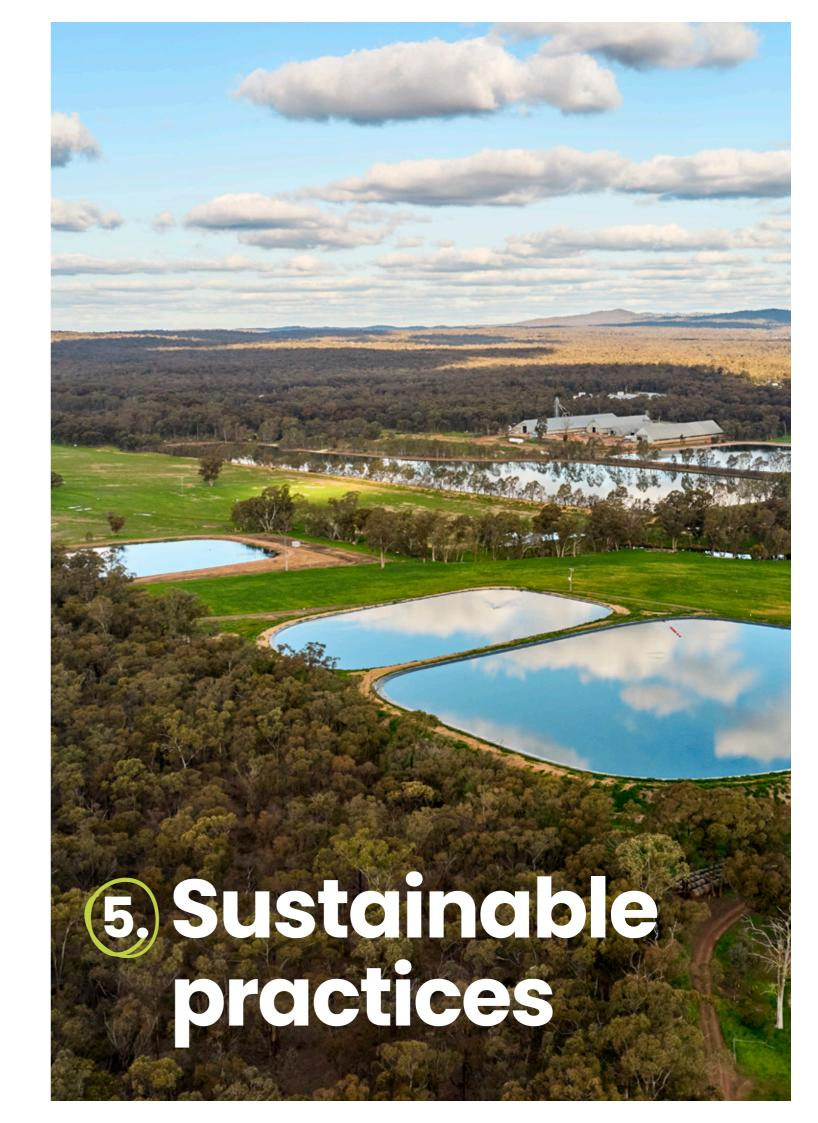
Australian Chicken Meat Federation. (2023a). **Careers**. https://chicken.org.au/our-industry/careers/

Australian Chicken Meat Federation. (2023b). **What makes chicken Australia's favourite meat?** https://chicken.org.au/our-product/australian-chicken-meat/

Career Harvest. (2023). **Career Stepping Stones Posters**. https://www.careerharvest.com.au /career-stepping-stones-posters

Poultry Hub Australia. (n.d.). **Meat chicken farm sequence**. https://www.poultryhub.org /production/meat-chicken-broiler-industry/meat-chicken-farm-sequence

Thiele, N. (2019). **Tastes Like Chicken**. ABC News. https://www.abc.net.au/btn/classroom/tastes -like-chicken/10534830



Farm management

Current management practices, with reference to sustainability:

- · Identify management practices being used to address environmental sustainability.
- · Report on planning for future farm improvement.

The Australian chicken meat industry is among the most environmentally sustainable systems for producing land-based animal protein. The care of natural resources and reduction of environmental impacts remain extremely high priorities for the industry (AgriFutures Australia, 2022).

Sustainability can be defined as the ongoing capacity of Earth to maintain all life. Sustainable patterns of living seek to meet the needs of the present generation without compromising the needs of future generations (Australian Curriculum, Assessment and Reporting Authority, 2022). It is the ability to maintain healthy environmental, social and economic systems in balance on a global and local scale.

Sustainability encompasses three key areas, often referred to as the three pillars of sustainability.





Recall the three pillars or areas of sustainability. Record them below. Brainstorm definitions for each of the pillars and examples of management practices on Australian chicken meat farms – and in the broader industry – that would address each pillar/area, and record them below.

Note: This concept will be revised at a later point – record only current knowledge.

	ty pillar 1:
efinition:	
xample chicken	meat industry management practices that would address the pillar:

Sustainability pillar 2:		Sustainability pillar 3:
	_	
Definition:		Definition:
	_	
	_	
	_	
	_	
	_	
	_	
Example chicken meat industry management practices that would address the pillar:		Example chicken meat industry management practices that would address the pillar:
Example Chicker Theat industry management practices that would address the pillar.		Example chicken meat industry management practices that would address the pillar.
	_	
	_	
	_	
	_	
	_	
	_	
	_	
	_	
	_	

Designing solutions and actions for a sustainable future requires an understanding of the ways these three sustainability pillars interact, and the ability to make balanced judgements and management decisions based on present and future impacts.

Commercial chicken meat production in Australia has a modest environmental impact (Australian Chicken Meat Federation,

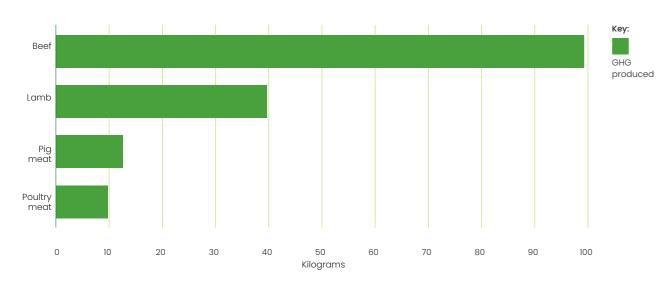
2023). Independent research has shown chicken meat production has the lowest greenhouse gas footprint of all intensive meat production industries. Furthermore, chicken meat production uses the least water of all intensive meat production systems, a critical consideration for food security in the Australian environment (McGahan et al., 2021).



Click the link and list the meats shown in the graph from least to most greenhouse gases produced per kilogram of food product.



Our sustainability – Australian Chicken Meat Federation

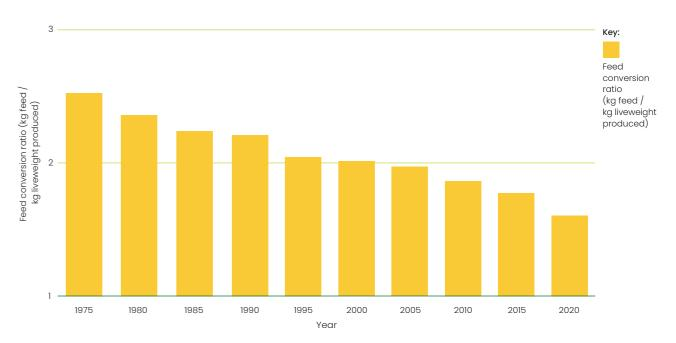


64

Greenhouse gas emissions per kg of food product

Feed conversion ratio (FCR) is a crucial metric in animal production systems. It quantifies how efficiently an animal converts the feed it consumes into body mass (measured by live weight). A lower FCR is desirable in chicken meat production because less feed is required to produce a unit of body mass. This means greater efficiency in converting feed into meat, leading to reduced production costs and a more sustainable system. FCR will also be explored in Section 7 of this resource in the context of management innovation.

A lower FCR is a goal of the Australian chicken meat industry. This can be is achieved through selective breeding, advancements in feed formulation leading to improved nutrition, technological advances and improved management practices.



Efficiency of chicken meat production in Australia. Source: Data in the above graph are Australian Chicken Meat Federation estimates of industry-wide converted FCR (CFCR), which is FCR (kg feed/kg liveweight) normalised for a standard chicken weight of 2.6 kg.





Click the first link or use the QR code to view the video focusing on sustainability and technology at AAM, Australia's largest free range chicken meat farm (2020). As an alternative to watching the video, click the second link to read about the same farm. Answer the questions below focused on the video and/or news article.

The country's biggest free-range meat chicken farm embracing solar -Landline (26:00-37:05)

Massive \$5 million solar power system pays off for Australia's largest free-range chicken farm - Landline

3.5 Outline th	ne measurable benefit to the environment and the company.	
4.	Click the link to read about Inghams' water-saving solutions and answer the following questions: Somerville's water-saving solutions – Inghams	
4.1 Within the	e Australian chicken meat supply chain, where is Somerville plo	iced?
4.2 Identify t	he pillar or area of sustainability addressed in this article.	
	4.1 Within the	water-saving solutions and answer the following questions:

Describe w	escribe what the team at Somerville do to measure this aspect of sustainability.					
Describe so	me of the mand	agement prac	tices used at	Somerville to a	ddress sustaiı	nability.
Describe so	me of the mand	agement prac	tices used at	Somerville to a	ddress sustaiı	nability.
Describe so	me of the mand	agement prac	tices used at	Somerville to a	ddress sustaii	nability.
Describe so	me of the mand	agement prac	tices used at	Somerville to a	ddress sustair	nability.
Describe so	me of the mand	agement prac	tices used at	Somerville to a	ddress sustair	nability.
Describe so	me of the mand	agement prac	tices used at	Somerville to a	ddress sustaiı	nability.
Describe so	me of the mand	agement prac	tices used at	Somerville to a	ddress sustaii	nability.
Describe so	me of the mand	agement prac	tices used at	Somerville to a	ddress sustaii	nability.
Describe so	me of the mand	agement prac	tices used at	Somerville to a	ddress sustair	nability.
Describe so	me of the mand	agement prac	tices used at	Somerville to a	ddress sustair	nability.
Describe so	me of the mand	agement prac	tices used at	Somerville to a	ddress sustair	nability.
Describe so	me of the mand	agement prac	tices used at	Somerville to a	ddress sustair	nability.

4.5 Outline the measurable benefit to the environment and the company.



Enhance the definitions and examples of management practices recorded in question 1 with additional information acquired through learning.





Read the following information about planning for future farm improvement. Highlight the important components. Individually or in pairs, generate two positive social media posts about the importance of planning for the future in the space provided.

Planning by Australian chicken meat producers and the wider industry for future farm improvement is vital for **sustainability** and **long-term success**. Planning enables farms to adopt sustainable practices, enhance efficiency and comply with regulations. It also promotes **animal welfare**, leading to healthier and more productive chickens. Adapting to changing market demands and mitigating risks are essential aspects of the planning process.

Planning for the future also supports longterm viability by enabling investment in infrastructure and technology that improve **productivity** and **resource management**. Farm improvement planning encourages innovation and ensures farms stay competitive. Efficient resource management is crucial due to concerns about resource scarcity and environmental impact. Strategic planning is integral for Australian chicken meat farms to thrive, meet consumer expectations and navigate the evolving agricultural landscape.

Like many other industries, the Australian chicken meat industry is actively working on meaningful and achievable ways to reduce its environmental impact and **further improve the sustainability of the sector**, with several initiatives already underway. The Australian Chicken Meat Federation is working with industry experts and their R&D provider, AgriFutures Australia, on a project to develop a **chicken meat sustainability strategy** that will further showcase the industry's sustainability commitments and credentials (Australian Chicken Meat Federation, 2023).





References

ABC Landline. (2020). Landline: Series 2020. https://iview.abc.net.au/video/RF1904Q040S00

ACARA. (2022). **Sustainability**. https://v9.australiancurriculum.edu.au/teacher-resources/ /understand-this-cross-curriculum-priority/sustainability

AgriFutures Australia. (2022). **AgriFutures Chicken Meat Program RD&E Plan 2022-2027**. https://agrifutures.com.au/wp-content/uploads/2023/02/22-117.pdf

Australian Chicken Meat Federation. (2023). **Our Sustainability**. https://chicken.org.au/our-sustainability/

Crump, S. (2023). **Somerville's water-saving solutions**. Inghams. https://inghams.com.au /somervilles-water-saving-solutions/

Inghams. (2022). **Sustainability Report 2022**. https://investors.inghams.com.au/Resources/files/ /Sustainability%20Report%20-%20web.pdf

McGahan, E., Wiedemann, S. and Galvin, G. (2021). **Planning and environment guideline for establishing meat chicken farms: Guide 1 – Assessment guide**. AgriFutures Australia. https://agrifutures.com.au/wp-content/uploads/2021/12/21-080.pdf

Poultry Hub Australia. (n.d.). **Meat chicken (broiler) industry**. https://www.poultryhub.org /production/meat-chicken-broiler-industry

Straight, K. (2020). Massive free-range chicken farm slashes costs with sustainable solar power and composting. ABC Landline. https://www.abc.net.au/news/rural/2020-10-31/free -range-meat-chicken-farm-solar-battery-power-landline/12817786





Marketing

Ways products from the farm are marketed:

- Identify marketing strategies.
- Explain reasons for particular marketing strategies for the farm.

Marketing and promotion are vital for driving demand for a product or service, shaping consumer perceptions, building trust, educating consumers and ensuring sustained industry growth and a competitive edge.

Marketing and promotion methods include:

Method	Description
Branding	Products are often branded to differentiate them from competitors. Consumers associate specific logos and slogans with particular products and services. In agriculture, this can be based on quality, origin (e.g. "locally grown") or specific farming practices (e.g. "organic" or "free range").
Advertising campaigns	Campaigns can be viewed on television, radio, print media and, increasingly, digital platforms. This form of marketing highlights the benefits of the product or service, its uses and, sometimes, its superiority over alternatives. Campaigns use company branding and slogans along with different strategies to encourage consumers to purchase their product or service.
Social media and digital marketing	With the rise of digital platforms, many industries engage with consumers directly through platforms like Facebook, Instagram and X (Twitter). They share content ranging from farming practices to recipes, and promote their values (e.g. sustainability and animal welfare). Modern advertising fosters engagement, allowing for two-way communication and immediate feedback.
Educational initiatives	This marketing method includes farm tours, workshops and school programs to educate potential consumers about the industry, its practices and the benefits of its products.
Trade shows and exhibitions	Trade shows and exhibitions allow industries to showcase their products to potential buyers, retailers and other stakeholders. Stakeholders can engage with companies, ask questions, view products and, in some cases, sample products and services.
Packaging	Innovative and informative packaging can serve as a marketing tool, providing information about the product, its origin and its benefits. This could include nutritional benefits, value for money and the method of farming. Website links and QR codes on packaging can also increase consumer engagement.



Think about a product or service you are familiar with, e.g. a footwear, electronics, clothing or food brand. Consider how this product or service is marketed and promoted.

Does the product use clever branding (logos and slogans)? What method of marketing and promotion is used? Where is the product or service advertised?

In the space below, describe how the product or service is promoted and how it appeals to consumers.

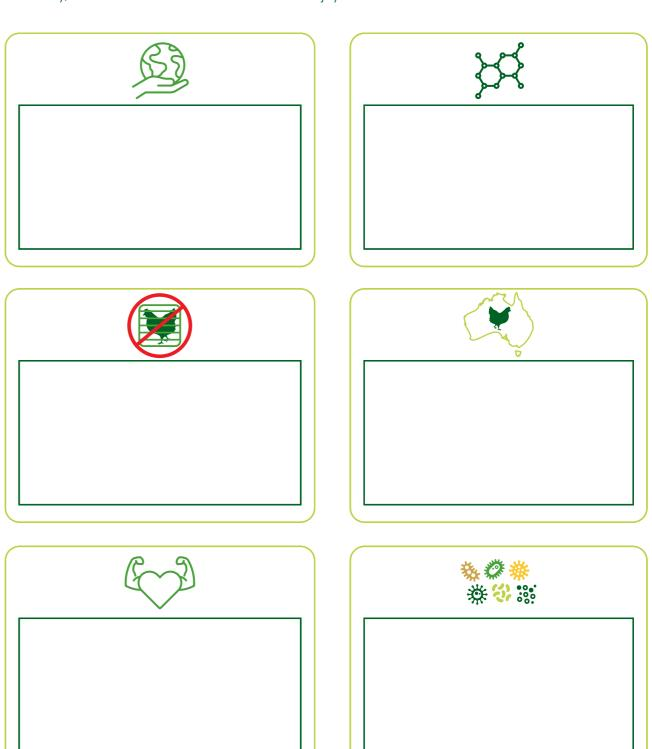




Click the link below. The available information promotes the value of Australian chicken meat to consumers. View the website tiles and record the information being promoted to potential consumers of Australian chicken meat.

What makes chicken Australia's favourite meat? (Australian Chicken Meat Federation)

"Research tells us that Australian consumers select chicken meat for its value, taste, nutrition and versatility, but there are even more reasons to enjoy Australia's favourite meat."



The chicken meat industry is predominantly vertically integrated. This means individual companies own almost all aspects of chicken production – parent breeding farms, hatcheries, feed mills, processing plants and sometimes meat chicken rearing farms. This structure means the chicken meat industry differs from most rural industries, which typically operate through a more complex supply chain.



Click the link and identify the main companies that produce Australia's chicken meat.

Our Industry Overview – Australian Chicken Meat Federation

Advertising and promotion create product and brand awareness in a competitive market. They help companies to stand out but also shape consumer perceptions, building trust and a positive brand image.

Through targeted advertising, companies can reach specific audiences, ensuring their message resonates with those most likely interested. Marketing strategies are designed to appeal to customers in ways that encourage them to purchase a product or service. Some of these strategies are listed in the table below.



For each marketing strategy identified, think of an advertising campaign or product or service that is promoted using this strategy. If you can't think of an example, leave the section of the table blank.

Strategy	Description	Example
Emotion	Brands often tap into emotions like happiness, nostalgia, love or sadness to create memorable advertisements and campaigns.	
Social responsibility	Highlighting a brand's commitment to social causes, sustainability or charitable efforts can resonate with socially conscious consumers.	
Aspirational messaging	Brands often portray a lifestyle or image that consumers might aspire to, especially in the healthy living, luxury or fashion sectors.	
Inclusivity and diversity	Representing a diverse range of people can resonate with a broader audience and showcase a brand's commitment to inclusivity.	
Scarcity and urgency	Limited-time offers or limited- stock items can create a sense of urgency, prompting quicker purchasing decisions.	
Educational content	Providing valuable information or teaching consumers something new can position a brand as an authority.	
Storytelling	Narratives or stories can make advertisements more relatable and memorable.	



View the secondary sources focused on advertising material from Inghams and Lilydale chicken production companies.

Campaign 1: Inghams

Ingham's launches first campaign since 2005 via Bohemia – Mumbrella Ingham's Always Good – Inghams (1:00)

Campaign 2: Lilydale

Dedication You Can Taste – Lilydale Free Range Chicken (0:45)



Consider the strategies used in both campaigns that encourage consumers to purchase Australian chicken meat. With the class, discuss the following aspects of the advertising campaigns.

Who thought the campaigns were successful?

How did the companies encourage consumers to think about purchasing and eating more chicken meat?

What strategies were used to appeal to consumers in the campaigns?

Who is the target audience of the campaigns (age, gender, etc.)?

What is the main message in each of the campaigns?





Refer back to question 3 and observe the brands of the main chicken meat production companies in Australia. Individually or in pairs, generate a logo and slogan for a new Australian chicken meat production company.

Slogan – c	nemorable pr	nrase used in a	dvertising.		



Consider the main message/s that need to be conveyed to consumers about the new company (sustainable, profitable, considers animal welfare, nutrient content, versatility, affordability). Create a short pitch (writing notes below) using the logo and slogan, and a two-minute presentation detailing a single method of promotion and why this would be an effective and persuasive strategy.

persuasive strategy.	

80

Data collection

Data collection throughout the supply chain (including the marketing and promotion stages) is important for companies and allows decision making and analysis based on quantifiable data. A significant amount of data is collected by the Australian Chicken Meat Federation.



Read the overview of the Australian chicken meat industry and highlight any data that has been included.

Overview

The Australian chicken meat industry contributes significantly to the domestic economy, with an estimated gross value of production (2021-22) of \$2.97 billion and an estimated retail value of \$6.6 billion.

The domestic chicken meat industry provides jobs for more than 58,000 people (full-time equivalents), many in rural and regional communities. There is a strong industry connection with retail activity and food service outlets that sell chicken meat.

The industry provides the most popular source of animal protein to Australian

consumers, with annual per capita consumption of chicken meat exceeding 50 kilograms (and increasing year on year). Additionally, 68% of Australians eat chicken meat as part of a meal at least twice a week because of its affordability, popularity with the entire household, versatility and taste.

The Australian Bureau of Agriculture and Resource Economics' (ABARES) forward estimate for poultry meat production in 2022-23 is 1.367 million tonnes, or 1.367 billion kilograms (ABARES Meat Consumption Outlook).





Observe the three graphs that represent different data collected by Australian Chicken Meat Federation. For each graph, describe the trend that can be seen from observing this data. Use the link below to scroll over the points in the graphs and obtain specific data points for answers.

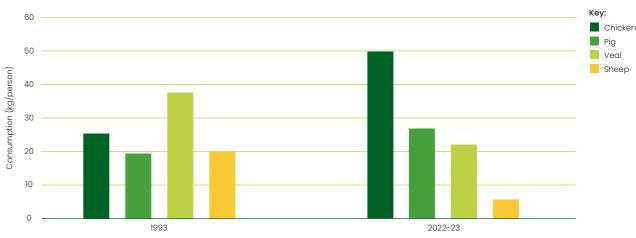
Facts and Figures – Australian Chicken Meat Federation



82

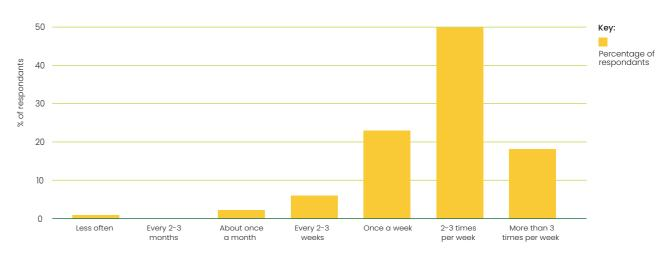
Per capita consumption of chicken meat, beef, pig meat and sheep meat

The trend shown by the above graph is:



How much meat Australians eat a year

The trend shown by the above graph is:



How often Australians eat chicken as part of a main meal

The trend shown by the above graph is:



As a class, discuss why collecting this information is important for stakeholders in the Australian chicken meat industry. Record points in the space below.

		0.5	
		hak	
CANCED TO A STATE OF THE STATE	Cancel A	The second secon	



View the graphic 'The importance of data collection'. Either individually or as a group, rank the elements from most to least important in the space provided.

The importance of data collection

Analysing consumer purchasing patterns to work out why they choose specific products, taking into account trends, pricing, and timing.

To work out the best pricing strategy for a product, e.g. based on consumption is the price of the product appropriate.

To investigate if a product is outperforming a competitor or alternative product (different meat product).

Tracking data can allow more effective reporting, compliance to legal requirements and efficiencies. Ensuring that product availability aligns with consumer demand, e.g. can producers supply enough meat for consumer demand.

Identifying top-selling products to optimise production strategies, e.g. weights of birds, method of farming etc.

To determine if a marketing campaign for a product has been successful in increasing demand, e.g. has consumption increased after a campaign?

Analysing purchasing data can highlight opportunities for improvement in different areas: feeding, packaging, branding versatility, consumer preferences.

Extension activity: Read the three case studies focused on different aspects of marketing and promotion within the Australian chicken meat industry.

Case study 1 - Marketing difference between chicken meat

Source: Australian Chicken Meat Federation website

Free range, RSPCA-accredited, organic – what are the differences?

The chicken meat industry often calls the system where chickens are raised on the floor in a large, enclosed barn, and do not have access to an outside area or range, as the 'conventional' production system.

While such barns are the fundamental housing unit provided in all Australian commercial meat chicken production systems, there are a range of variations to this approach, and a range of accreditation programs that farmers might belong to that affect the way the farm operates and how the chicken meat produced by them might be labelled. These systems and accreditation schemes include free range, RSPCA-accredited and certified organic.

Free range

In free range production systems, in addition to their barn, the chickens are able to access an outdoor area (or 'range') during daylight hours once they are old enough to deal with the temperatures and big enough that they aren't at high risk of predation. This happens from about 21 days of age. Access to the outdoor area is provided through flaps or 'pop holes' in the side of the barn.

Free range meat chickens are produced using similar management and feeding practices as for 'conventional' meat chickens. Apart from having access to an outdoor range for part of each day, they often have lower stocking densities inside the barn, to facilitate chickens' access to the barn openings and because it is harder to control

the internal environment of the barn if there are openings on the side. Depending on the accreditation program the farmer belongs to, the use of antibiotics to treat sick birds may preclude the meat from these birds being sold as free range.

The main certifier of free range chicken meat in Australia is Free Range Egg and Poultry Australia Ltd (FREPA). The standards free range chicken meat producers must comply with to be certified by FREPA can be viewed on the FREPA website. Chicken meat accredited under this program bears the FREPA logo.

The RSPCA Approved Farming Scheme also has standards for outdoor systems, which some farms are accredited under. Details of the standards that apply are available on the RSPCA Approved Farming Scheme website.

Certified organic

The focus of organic agricultural systems is on avoiding the use of synthetic chemicals, such as synthetic pesticides, herbicides, fertilisers and antibiotics.

In addition to chickens having access to an outdoor area, like free range systems, certified organic production systems must also meet the following additional requirements:

- Feed must be predominantly from certified organic ingredients.
- Birds cannot be given antibiotics or routine vaccinations. There are exceptions, such as where treatment is required by law or disease cannot be controlled with organic management practices alone.

Certified organic chicken meat bears a certification logo from an approved organisation. Please seek more detailed information from the relevant accreditation body.

Note that, at present, chicken meat can be described as 'organic' without being certified by an organic association. Therefore, it is important to look for a relevant certification and to seek detailed information on the actual requirements mandated by the relevant standard from the administrating organisation.

RSPCA Approved Farming Scheme

The RSPCA Approved Farming Scheme accredits chicken farmers who meet the RSPCA's animal welfare standards. These standards are species-specific and provide detailed requirements for the rearing, housing, handling, transport and slaughter of meat chickens. The RSPCA Approved Farming Scheme standards reach beyond the current legal requirements while still being commercially viable.

There are numerous additional requirements that must be met under this scheme, but the main differences include a lower maximum stocking density than is required in non-accredited chicken meat production, a requirement for perches and other enrichments (pecking objects) to be available, different lighting requirements, specific requirements for managing bedding in chicken sheds, and regular on-farm assessment by the RSPCA of accredited farms and other facilities to ensure compliance with the scheme's standards.

The RSPCA Approved Farming Scheme standards for meat chickens accommodate farming systems that house animals in enriched indoor environments or in systems where they are housed in a large shed with outdoor access (free range). Producers who market their product as RSPCA-approved with outdoor access (free range) are required to meet the RSPCA's indoor housing standards plus the outdoor standards.

Case study 2 – Supply and demand in the chicken meat industry

Source: ABC News article

Australia's chicken meat industry facing summer dip in supply – ABC News

Case study 3 - Marketing insight

Source: AgriFutures Australia website

Market insights for Australia's chicken meat industry – AgriFutures Australia

Growth in per capita consumption of chicken meat continues to outpace demand for other meats in Australia's dynamic meat market. In the process of supplying the chicken meat needs of the nation, the Australian chicken meat industry contributes significantly to the Australian economy. This study helps the

industry by providing an understanding of the current demand drivers for chicken meat, and the future opportunities for the industry in the domestic meat and protein market.

As part of a three-year project (2017-2020), online surveys of nationally representative samples of Australian consumers were

conducted in 2019. Survey results provide current insights into consumer use of, and attitudes towards, Australian chicken meat.

The 2019 responses are compared to data from a 2008 Australian chicken meat use and attitudes study. In-depth interviews with South Australian consumers provide deeper insights into chicken meat purchase drivers, and consumer understanding and use of labelling on chicken meat products.

Chicken consumption behaviour with respect to household and personal consumption frequency and purchasing behaviour (including cut preferences) has not changed significantly since 2008. Chicken continues to be the most frequently consumed meat product in the average Australian household. The appeal of chicken to Australian consumers continues to centre on its convenience, price/value for money, and popularity among household members of all ages.

However, consumers' reasons for increasing their chicken meat consumption have changed somewhat over time. Compared to 2008, a higher share of consumers in 2019 reported increasing their chicken consumption because they perceive chicken to be cheaper than other meats, easier to prepare, healthier/lower fat than other meats, and because of the greater availability of chicken-based ready meals and animal welfare-friendly chicken products. More consumers in 2019 were reducing their chicken meat consumption. This was primarily as part of an overall reduction in meat consumption. Other reasons given for eating less chicken were concerns about animal welfare and environmental impact.

Australian consumers are generally satisfied with the safety and eating quality of chicken meat, and they do not have strong concerns about the impact of chicken meat production on animal welfare and the environment.

General consumer understanding of chicken meat production practices remains poor, especially about the use of hormones/ steroids and cages (neither of which are used in Australian chicken production), use of antibiotics, and country of origin. Consumers continue to trust government sources above all others for information on the production and safety of chicken meat.

When shopping for chicken meat, most consumers say they are driven by price, cut, free range and country of origin. Labelling related to production methods is not a strong purchase driver for most consumers – they generally have a low level of (perceived) understanding and trust in such labels. Nonetheless, consumers indicate they are paying more attention to product packaging/labelling information, and that they are using this information to guide their meat choices.

Overall, the consumer trends likely to affect future demand for chicken meat include: growth in the number of consumers limiting or reducing their meat consumption; developing interest in production-related credence attributes (e.g. free range, animal welfare, antibiotic use); increasing concerns about animal welfare; and emerging concerns about the environmental impact of meat production.

Demand for chicken meat in Australia is likely to continue growing as more consumers replace other meat products, e.g. beef and lamb, with relatively more affordable chicken meat. For chicken to remain the most popular meat for the average Australian household, the industry needs to continue offering animal welfare–friendly chicken meat products that provide versatility and value for money, and deliver consistently good eating quality.

The challenge for the industry will continue to be gaining the attention of consumers and effectively communicating facts.



Individually or in pairs, generate one positive social media post focused on each case study and write this in the spaces provided.

0		
Case study 1		•••
	\bigcirc \bigcirc \bigcirc \bigcirc	
Case study 2		
	\sim \sim \sim	
	$\bigcirc \bigcirc \bigcirc \bigcirc \bigcirc$	
Case study 3		
outo study o		•••
	\bigcirc \bigcirc \bigcirc	
		W

References

Australia Day. (2020). The Story of Australia. https://www.youtube.com/watch?v=5iOMy9Tg9Bg

Australian Chicken Meat Federation. (2023a). **What makes chicken Australia's favourite meat?** https://chicken.org.au/our-product/australian-chicken-meat/

Australian Chicken Meat Federation. (2023b). **Facts and Figures**. https://chicken.org.au/our-product/facts-and-figures/

Australian Chicken Meat Federation. (2023c). **Our Industry**. https://chicken.org.au/our-industry/ /industry-overview/

Department of Health and Aged Care. (2022). **Ozzie vs Mozzie**. https://www.youtube.com/watch?v=BEEVhf_shY4

FCB New Zealand. (2021). **Mitre 10: With You All The Way**. https://www.youtube.com/watch?v=oJN4H5CTbCM

Inghams. (2023). **Ingham's Always Good**. https://www.youtube.com/watch?v=4wUONEsEArU

Lilydale Free Range Chicken. (2020). **Dedication You Can Taste**. https://www.youtube.com/ /watch?v=xPJxnRkBoKk

Nally, A. (2023). **Australia's chicken meat industry facing summer dip in supply, forecast increase in demand**. ABC News. https://www.abc.net.au/news/2023-02-01/australia-chicken-meat-industry-facing-summer-dip-in-/101893812

ozzieman7. (2009). **Telstra Ad – The Great Wall Of China**. https://www.youtube.com/watch?v=2yckqyg75oE

Umberger, W. J. and Malek, L. (2021). **Market insights for Australia's chicken meat industry**. AgriFutures Australia. https://agrifutures.com.au/wp-content/uploads/2021/03/21-015.pdf

WeAre8. (2022). **WeAre8 – Social media for a better world**. https://www.youtube.com/watch?v=K-ZYKxdWDr0

Welch, K. (2023). **Ingham's launches first campaign since 2005 via Bohemia**. Mumbrella. https://mumbrella.com.au/inghams-launches-first-campaign-since-2005-via-bohemia-786724

Woolworths. (2022). **Picking Australian fruit and veg first. That's today's fresh food people**. https://www.youtube.com/watch?v=uZPPFjVSWZ0



Farm technology

Technology used in management and production on the farm:

- · Identify technologies used on the farm.
- Gather data using appropriate instruments to measure resources, including weather and soils.
- Explain ways in which technology is used in farm management and production.

Technology is crucial in enhancing efficiency, productivity and sustainability within the chicken meat supply chain. Technology enables better coordination and integration between stakeholders, from farmers and processors to distributors and retailers.

As a research team led by University of New England's Derek Baker identified (Baker et al., 2020): "The Australian chicken meat sector has embraced technology, genetics, marketing and industrial organisation so as to rival chicken industries in most advanced economies. It faces challenges from increasing costs of feed, energy and labour, static product prices, expanding compliance requirements, and retail market power.

"Maintaining chicken's place as the most affordable and popular meat in the domestic market will require leveraging existing strengths and capitalising on its untapped opportunities. Data, new ways of collecting and using it, and organisational change to mobilise its benefits along the supply chain provide a basis for innovation targeting these ends."

Advanced breeding techniques and **genetic selection** contribute to improved chicken health, growth rates and feed efficiency.

On farms, technologies such as **automated** feeding systems, climate control systems and **data analytics** are used to optimise production and animal welfare.

Processing facilities employ **automation** and robotics to increase efficiency, precision and food safety in tasks such as deboning, portioning and packaging.

Automated monitoring systems, including temperature sensors, humidity control and real-time data analysis, help maintain optimal storage conditions of processed meat and reduce the risk of spoilage or contamination.

Traceability systems and **barcode scanning technologies** help track and monitor product movements throughout the supply chain, ensuring quality control and food safety.

Integrated systems enable real-time tracking of inventory levels, demand forecasting and efficient order management, minimising waste and optimising inventory turnover.

Modern technologies and the industry's capacity to innovate will help drive increased productivity and profitability of the Australian chicken meat industry (AgriFutures Australia, 2022). AgriFutures Australia provides the research, development and extension for Australia's chicken meat industry. An Advisory Panel of industry professionals provides guidance as to what research projects should be undertaken.

The report referred to above (Baker et al., 2020) identified the top three ranked technologies used in the industry as being environmental (temperature and humidity) sensors, cameras (broadly defined) and automatic weighing.

Before the digitalisation of data collection and automated climate-controlled sheds, environmental conditions would have been monitored with devices to provide this onfarm information to producers.



Research the instruments and units used to measure the factors in the table below that can impact productivity and food security. Use either the named instrument, an app, Google or the <u>Bureau of Meteorology</u> website (typing in the appropriate location in the search bar) to record as many of these conditions at the current location or area within the school.

Factor	Instrument used to measure factor	Unit used to measure factor	Measurement at current location
Temperature			
Humidity			
Airspeed/ movement			
Soil moisture			
Soil pH			
Rainfall			




Read the below information on technology in the chicken meat industry and design an icon to represent the type of technology described in the right-hand column.

Examples of technology in the Australian chicken meat industry:

Technology	Icon	Description
Automated feeding systems		Delivers feed to chickens at specific times and in specific amounts. Ensures uniform feeding, reduces labour costs and can be adjusted based on the growth stage of the chicken.
Climate-controlled housing	三	Modern chicken houses have temperature control systems to maintain an optimal environment. These systems promote faster growth, reduce mortality rates, and ensure the wellbeing of the chickens.
Health monitoring systems		Sensors and cameras to monitor the health and behaviour of chickens. These systems enable early detection of diseases, reduce mortality and improve overall flock health.
Genetic selection		Breeding programs select for specific traits, such as faster growth rate, disease resistance and meat quality. The outcome is healthier and more productive birds.
Renewable energy		Integration of solar energy in poultry farming to reduce the carbon footprint of the industry. Energy is used in sheds to generate power to control temperature and lighting, heat water, and power fans.
Processing technologies		Automation in sorting, cutting and packaging. Automation increases processing speed, reduces manual labour, ensures consistent product quality and reduces wastage.

Genetic innovation and technology

According to the Australian Chicken Meat Federation (Australian Chicken Meat Federation, 2023a), traditional breeding, also called **selective breeding**, involves selecting the chickens with the most desirable traits (genetic characteristics) as parents for the next generation and repeating this generation after generation. There are about 50 chicken generations to every human generation, so the past 50 years of commercial breeding are equivalent to more than 2,000 years of human evolution!



This simple but effective mechanism has allowed all agricultural industries (grains, horticulture, dairy, meat) to improve their products and productivity.

Poultry is no different from the other sectors in this respect, although the process is more effective because the industry has greater control over it, the approach is used internationally, a large number of breeding animals can be maintained, and the generation times are shorter.

Meat chickens have been selectively bred over the past 60 years for a variety of characteristics, including growth rate and efficiency to convert feed into meat. This is why they reach the desired market weight and quality more quickly than the progenitor breeds of chickens from which they were originally derived.

Australian chickens are not given hormones in any way. Their size occurs naturally due to selective breeding and optimal nutrition.

Climate-controlled housing innovation and technology

In Australian chicken production systems, technology monitors the environmental conditions inside broiler sheds. These technologies utilise remote sensing capabilities to measure various parameters indicative of production efficiency.

The data collected can be streamed to computerised control systems, which then assess the information and automatically adjust or provide instructions for precise environmental conditions to be changed for optimal production. Key metrics measured include temperature, air quality and other factors influencing production and welfare outcomes.



¹A progenitor is a person or thing from which an organism is descended.



Click the link and answer the following questions about the information.

Climate in Poultry Houses – Poultry Hub Australia

- A. The respiratory system of birds.
- B. The digestive system of humans.
- C. Both the wellbeing of humans and the health of birds.
- D. The behavioural patterns of birds during the night.

3.2 Which of the following is NOT a climatic factor to be measured at the animal level in poultry houses?

- A. Light.
- B. Airspeed.
- C. Sound level.
- D. Air composition.

3.3 What is the term for the climate directly surrounding the birds?

- A. House climate.
- B. Ambient climate.
- C. Microclimate.
- D. Macroclimate.

3.4 Which gas is mentioned as being heavier and can have higher levels at bird level compared to at 2 m height?

- A. Oxygen.
- B. Nitrogen.
- C. Carbon dioxide.
- D. Methane.

3.5 What is the term for the temperature zone in which birds can keep their body temperature constant with minimum effort?

- A. Thermoneutral zone.
- B. Comfort zone.
- C. Critical temperature zone.
- D. Ambient zone.

3.6 What is the average body temperature of birds?

- A. Between 35 °C and 38 °C.
- B. Between 39 °C and 40.5 °C.
- C. Between 41 °C and 42.2 °C.
- D. Between 43 °C and 45 °C.

3.7 Which of the following statements about the gas detector used for measuring the gas content of the air is NOT true?

- A. The gas detector primarily relies on a pump for its operation.
- B. The tubes in the device are filled with a substance that remains unchanged regardless of the gas passing through it.
- C. Measurements using the gas detector should always be taken at the animal level.
- D. There are specific tubes designed for determining the contents of gases like CO₂, NH₃ and H₂S.

Feeding innovation and technology



Access or observe the graph 'Efficiency of chicken meat production in Australia' from the link below.

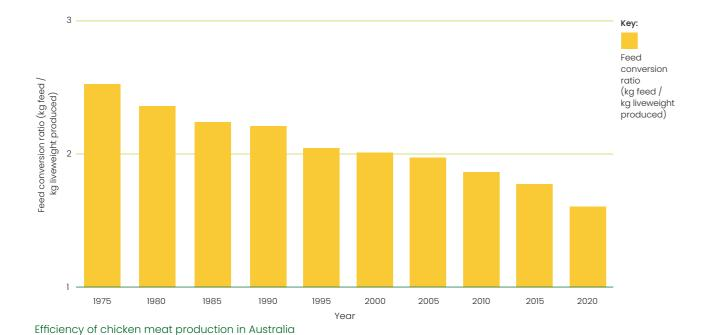
Our Sustainability - Australian Chicken Meat Federation

According to the Australian Chicken Meat Federation (Australian Chicken Meat Federation, 2023b), FCE in animal nutrition represents feed conversion efficiency, and is also known as feed conversion ratio (FCR). It is a measure used to determine how efficiently an animal converts the feed it consumes into the desired output, such as meat, milk or eggs. A lower FCE or FCR indicates the animal is more efficient at converting feed into the desired product.

One of the biggest determinants of how much energy is used (and thus how much greenhouse gas is created) to produce livestock products, such as chicken, other meat products and dairy products, is how efficiently the animals convert feed into edible products. This is because feed represents the

biggest source of these impacts. The good news is that chickens are the most efficient converters of feed into meat of all land-based livestock species. This has improved significantly over the past 45 years.

Feed comprises 85-90% grains, such as wheat, sorghum, barley, oats, lupins, soybean meal, canola and other oilseed meals and grain legumes. Hormones are not added to chicken feed or administered to commercial meat chickens or breeders in Australia. Hormone supplementation is a practice that has been banned internationally for more than 50 years. Meat chicken diets are formulated to strict nutritional standards.





Describe the trend in data from 1975 to 2020 and propose ideas about why this trend has occurred.



Add the missing words in the below sentences using words from the word bank.

continuously	low	water
growth	kilogram	climatic
efficient	food	energy

Chickens are raised in large barns that have been designed so that they provide birds with

ideal	conditions. They have	and	provided
, an	d they are fed a diet that has be	en specially formulate	ed for each stage of
, T	his means their growth is optimi	sed, and the amount o	of feed the birds
receive is just what t	ney need.		
Using this farming sy	stem, the amount of	that chickens	put into maintaining
their body temperati	ure and finding food and water i	s Th	nis results in more
use	e of feed, energy and water to pr	oduce each	of chicken
meat, and therefore	fewer greenhouse gas emission	s created.	
-	a key area for research and dev		

The Sustainable Precision Feeding in Broiler Chickens in Australia project (AgriFutures Australia, 2023) is working to tackle key questions, including:

- How can we influence nutrition in parent birds to improve health and production outcomes in future generations?
- How can we improve the digestibility of locally grown high-protein feed grains to reduce the industry's reliance on imported soybean?

100

• Could we implement a lower-protein diet yet maintain health and production?

feed waste, improve meat quality and promote better FCE.

- What impact do these nutritional changes have on gut health and, consequently, the environment in which broiler chickens are raised?
- How do we turn these research outcomes into actionable insights for producers?

Automation innovation and technology



View the video and answer the questions on feeding technology in the poultry industry.

Precision Poultry Facility - Poultry Hub Australia (2:23)

7.1 Identify the primary function of "Dorothy", the feed logic robot mentioned in the video.
7.2 Explain why "Dorothy" is significant to the poultry industry.

Processing automation innovation and technology



Click the links to learn more about processing technologies. Answer the questions provided about the value of these technologies in the poultry industry.

The Harvesting Robot "Gribbot" - Norwegian Sci-Tech News (3:15)

Automation in meat processing – Kuka

Source 1
8.1 Identify the main function of the robot "Gribbot" as depicted in the video.
8.2 Describe how the introduction of "Gribbot" will benefit the chicken meat industry.
Source 2
8.3 What can robot technology achieve in meat processing?

8.4 Scroll and access the 'Picking & Packaging' and 'Further Processing' areas of the website.

102

View the footage and read the descriptions in these areas.



Read the sample case study provided below.

This case study features an introduction, a description of innovation/technology, the advantages and disadvantages of the innovation/technology, an assessment of the sustainability features (environmental, economic and social), and a conclusion. The case study also details the sources used to generate the information.

Sample processing innovation and technology case study

Introduction

The Australian chicken meat industry is one of the most rapidly growing agricultural sectors. With demand for chicken meat increasing,* the industry has turned to advanced processing technologies to enhance efficiency, safety and quality. This case study delves into the significance of these technologies, their advantages and disadvantages, and their impact on economic, environmental and social sustainability.

Description of innovation/technology

Advanced processing technologies encompass a range of automated systems used in the chicken meat production line. These include automated sorting, cutting, packaging and monitoring systems. Such technologies are important in ensuring consistent product quality, reducing wastage and increasing processing speed.

Advantages of innovation/technology

Efficiency: Increases processing speed, allowing for higher production rates.

Safety: Reduces human interaction with machinery, leading to fewer workplace accidents.

Consistent quality: Ensures uniformity in product quality, leading to higher consumer trust.

Reduced wastage: Precise cutting and sorting mechanisms lead to minimal wastage of meat.

Disadvantages of innovation/technology

High initial cost: The initial investment required for these technologies can be substantial.

Dependency: Over-reliance on machinery can lead to significant downtimes in the event of technical failures.

Job displacement: Technology can lead to less manual labour being required,* potentially leading to job losses.

Assessment of innovation/technology

Economic sustainability: The industry has experienced growth,* with chicken meat production forecast to increase.* Automation plays a crucial role in meeting this demand efficiently; however, the high initial investment can be a barrier for smaller producers, potentially leading to industry consolidation.

Environmental sustainability: Automation ensures optimal use of resources, leading to less wastage. For instance, precise cutting reduces meat wastage. The energy consumption of these automated systems can be high, leading to a larger carbon footprint if not powered by renewable sources. Fewer inputs are also required as the FCR of animals is decreasing* due to innovation in feeding.

Social sustainability: Enhanced safety protocols in automated systems reduce workplace accidents, ensuring the wellbeing of employees. Consideration must be given to the potential job displacement due to automation. However, it's worth noting new job roles, especially in technology maintenance and monitoring, emerge as a result.

Conclusion

Advanced processing technologies in the Australian chicken meat industry have undeniably revolutionised production processes. While they bring about efficiency and safety, it's essential to address the associated challenges to ensure holistic sustainability. As the industry grows,* striking a balance between automation and sustainability will be pivotal.

Sources

Food & Beverage Industry News. (2016, July 11). **Technology boosting poultry processing efficiency**. https://www.foodmag.com.au/technology-boosting-poultry-processing-efficiency/

AgriFutures Australia. (n.d.). **Chicken Meat**. https://agrifutures.com.au/rural-industries/ chicken-meat/

Poultry Hub Australia. (n.d). **Meat chicken (broiler) industry**. https://www.poultryhub.org/ production/meat-chicken-broiler-industry

Using this case study and its sources, and the 'Facts and Figures' link below, annotate appropriate data into the case study to improve its assessment (the * symbol has been included in the text to pinpoint areas where data inclusion is recommended).

Facts and Figures – Australian Chicken Meat Federation

For example, research and include data relating to the:

- 1. Number of employees in the chicken meat industry
- 2. Value of the industry to Australia's economy
- 3. Rate of consumption
- 4. Increase in consumption over time

Extension activity: Consider the information about innovation/ technology in the chicken meat production chain and use this to annotate the supply chain flow chart from Section 4. Use a different colour again (e.g. blue) to show where in the supply chain each type of technology is relevant.

References

AgriFutures Australia. (n.d.). **Chicken Meat**. https://agrifutures.com.au/rural-industries /chicken-meat/

AgriFutures Australia. (2022). **AgriFutures Chicken Meat Program RD&E Plan 2022-2027**. https://agrifutures.com.au/wp-content/uploads/2023/02/22-117.pdf

AgriFutures Australia. (2023). **World-first chicken meat research consortium set to level up Australia's favourite meat**. https://agrifutures.com.au/news/world-first-chicken-meat-research-consortium-set-to-level-up-australias-favourite-meat/

Australian Chicken Meat Federation. (2023a). **Animal Health FAQs**. https://chicken.org.au/faqs/ /animal-health-faqs/

Australian Chicken Meat Federation. (2023b). **Our Sustainability**. https://chicken.org.au/our-sustainability/

Australian Chicken Meat Federation. (2023c). **Facts and Figures**. https://chicken.org.au/our-product/facts-and-figures/

Baker, D., Azeem, M., Mounter, S. and Zhang, Y. (2020). **Co-designed scoping study to unlock the power of digital**. AgriFutures Australia. https://agrifutures.com.au/wp-content/uploads/2022/08/22-084.pdf

Bureau of Meteorology. (2023). **Australia weather and warnings information**. http://www.bom.gov. au/places/

Food & Beverage Industry News. (2016). **Technology boosting poultry processing efficiency**. https://www.foodmag.com.au/technology-boosting-poultry-processing-efficiency/

Kuka. (n.d.). **Automated solutions for meat processing**. https://www.kuka.com/en-au/industries /consumer-goods-industry/meat-processing-automation

Norwegian Sci-Tech News. (2014). **The Harvesting Robot "Gribbot"**. https://www.youtube.com/watch?v=PoOo0_T_ohy

Poultry Hub Australia. (n.d.-a). **Climate in Poultry Houses**. https://www.poultryhub.org/all-about-poultry/husbandry-management/climate-in-poultry-houses

Poultry Hub Australia. (n.d.-b). **Meat chicken (broiler) industry**. https://www.poultryhub.org /production/meat-chicken-broiler-industry

Poultry Hub Australia. (2020). **Precision Poultry Facility**. https://www.youtube.com/watch?v=rEjlx18LXa8

8. The agricultural workplace

The agricultural workplace

Potential safety hazard in agricultural workplaces:

· Recognise and use safe work practices.

Safe work practices employed in agricultural workplaces:

• Identify potential safety hazards in agricultural workplaces, assess the risk and suggest strategies to reduce or eliminate the risk, e.g. safe machinery.

Legislative requirements:

• Outline WHS legislative requirements that impact the farm.

Australia's diverse agricultural industries play a crucial role in our economy and food and fibre supply. These workplaces can be deceptively hazardous.

The combination of heavy machinery, unpredictable livestock, disease transmission and the natural elements means there are numerous risks. Tractors can overturn, objects can cause injuries and without proper protection, workers can be exposed to harmful chemicals. Additionally, the locations of many farms can make it challenging to get immediate medical help in the event

of an accident. It's essential to understand that while farms (and their supply chains) are places of productivity and growth, risks to people, animals and the environment must be managed correctly. Proper training, awareness and safety measures are vital to ensure hazards throughout the supply chain are reduced or eliminated.





Identify potential safety hazards in agricultural workplaces.




For four of the hazards identified in question 1, in the table on the following page record:

- · The hazard.
- $\cdot\,$ What harm the hazard could cause to a person or animal.
- $\cdot\,$ How the hazard could be controlled or managed.
- · How the hazard could have been prevented.

An example is provided.

Hazard	What harm the hazard could cause to a person or animal	How the hazard could be controlled or managed	How the hazard could be prevented
Workers can be injured by sharp equipment while processing chicken meat.	Injury/cuts to human body parts.	Have a first aid kit readily available and ensure workers are trained in basic first aid.	Checking equipment is suitable for use. Ensuring workers have the appropriate training and skills suited to the operation.
			Wearing covered, appropriate clothing and PPE.

Optional activity: Observe an area (e.g. a school farm) around the school. Identify any hazards or potential risks. Discuss how these hazards could be reduced or eliminated.



Animal health

Safety throughout a production system is not limited to simply considering the wellbeing of people. Creating a safe environment for livestock and those who handle them is crucial to a productive and sustainable enterprise and industry. Management decisions focused on animal welfare, biosecurity, bird health and nutrition are vital aspects of a farm. Animal health and safety are directly related to reduced spread of disease on farms and via consumption.

According to the Australian Chicken Meat Federation (Australian Chicken Meat Federation, 2023), farmers and chicken companies are committed to ensuring the chickens in their care are free from disease and are as healthy as possible. Disease prevention and control are managed through effective biosecurity practices, alongside careful animal husbandry practices applied by experienced and knowledgeable farmers, with the support and guidance of specialist poultry veterinarians.

Biosecurity and quarantine are integral parts of any successful poultry production system. Biosecurity refers to measures taken to prevent or control the introduction and spread of infectious agents to a flock.



View the video and answer the questions about disease management and biosecurity.

Poultry Meat Biosecurity – Australian Chicken Meat Federation (13:58)

.1 Identify the p	orimary object	tive of on-farm	biosecurity in	poultry operatio	0118.
2 List some of	the main way	s pathoaens c	an spread amo	ona poultry.	
.2 List some of	the main way	s pathogens c	an spread amo	ong poultry.	
.2 List some of	the main way	rs pathogens c	an spread amo	ong poultry.	
2 List some of	the main way	s pathogens c	an spread amo	ong poultry.	
2 List some of	the main way	s pathogens c	an spread amo	ong poultry.	
2 List some of	the main way	s pathogens c	an spread amo	ong poultry.	
2 List some of	the main way	s pathogens c	an spread amo	ong poultry.	
.2 List some of	the main way	s pathogens c	an spread amo	ong poultry.	
.2 List some of	the main way	s pathogens c	an spread amo	ong poultry.	
.2 List some of	the main way	s pathogens c	an spread amo	ong poultry.	

3.3 Explain why it is essential to manage the cleanliness and movement of people on poultry farms
3.4 Describe how water sources on poultry farms pose a risk and what measures should be taken to ensure water safety.
3.5 Describe why it is crucial to manage dead birds on poultry farms and what procedures should be followed.



Click the link and read about the Australian Chicken Meat Federation's commitment to maintaining the highest standards of animal health and protecting consumers Summarise three main points in the bookmarks below.

Animal Health - Australian Chicken Meat Federation









Propose a safety slogan that could be used to promote risk management or animal health on Australian chicken meat farms, e.g. "Chickens thrive when safety's alive!" or "Aussie farms lead with care!"

Work health and safety

There are codes of practice for businesses to guide both the people who own workplaces and those who are employed there. These legal standards and guidelines enable stakeholders to understand their roles and responsibilities, and the standards that should be maintained to ensure a safe work environment.



Click the link and read how businesses are legally obligated to protect everyone in the workplace. Make a list of the WHS obligations of a business.

Work health and safety – Australian Government

For more specific guidelines focused on regulations, legislation and work health and safety, refer to the Safe Work Australia webpages covering <u>agriculture</u> and <u>laws and regulations</u>, and the Farmsafe Australia website.

114

References

Australian Chicken Meat Federation. (2023). **Australian Chicken Meat Federation**. https://chicken.org.au/

Australian Chicken Meat Federation. (2017). **Poultry Meat Biosecurity**. https://www.youtube.com/watch?v=jJK4wRQq8o0

Australian Government. (2024). **Work health and safety**. https://business.gov.au/risk-management/health-and-safety/work-health-and-safety

Farmsafe Australia. (n.d.). Farmsafe Australia. https://www.farmsafe.org.au/

Poultry Hub Australia. (n.d.). **Biosecurity and Disease Prevention**. https://www.poultryhub.org/all-about-poultry/health-management/biosecurity-and-disease-prevention

Safe Work Australia. (n.d.). **Agriculture**. https://www.safeworkaustralia.gov.au/safety-topic/ /industry-and-business/agriculture

Safe Work Australia. (n.d.). **Law and regulation**. https://www.safeworkaustralia.gov.au/law-and-regulation

Safe Work Australia. (n.d.). Safe Work Australia. https://www.safeworkaustralia.gov.au/







