

NATIONAL AG WEEK 2023 DIGITAL LEARNING KIT




Celebrate STEM and Innovation in **Food & Fibre Production**

V9 Australian Curriculum Aligned



FEATURING:



PRIMARY AND SECONDARY PRE-RECORDED FARMER TIME VIDEOS





The leader in food and fibre education









THIS DIGITAL RESOURCE KIT IS DESIGNED FOR PRIMARY AND SECONDARY EDUCATORS.

Within the resource, teachers can access a series of short Australian Curriculum-aligned videos and accompanying student worksheets celebrating STEM and innovation in food and fibre production.

Five curriculum-aligned questions have been answered by inspiring stakeholders working in different

Access the videos to hear about the technologies and innovations helping them sustainably produce Australia's food and fibre. As students view the video resources, they can record their answers to PIEFA's Fast Five questions on the provided worksheets.

Facilitation of each of the activities within this resource will take approximately 30 minutes. Primary Industries Education Foundation Australia thanks our member organisations for collaborating on these resources.

For more food and fibre learning resources, visit <u>www.primezone.edu.au</u>



















PIEFA'S FAST 5

Five curriculum-aligned questions have been asked to stakeholders working in the Australian agricultural sector. Learn about the technologies and innovations that are helping people sustainably produce Australia's food and fibre.

Access links and resources throughout this document to deliver a National Ag Week lesson.

PRIMARY QUESTIONS

1. What is the technology/innovation that you have introduced? (*How does it work? What is it used for?*)

2. How were tasks performed before this technology/innovation was available?

3. How does the technology/innovation meet the needs of people, improve sustainability or make a task easier when it is used?

4. What are some of the challenges of using this technology/innovation, and how could these be improved in the future?

5. What will the future of primary industries (food and fibre) be like?

SECONDARY QUESTIONS

1. Describe the technology/innovation and its use in the food and fibre industry.

2. Compare how an operation was performed in the past (before the technology/ innovation) with the present and explain why using this technology/innovation is preferable.

3. Describe how the technology/innovation targets at least one aspect of sustainable production (economic, social or environmental) and identify its potential implications and impacts.

4. Identify the training or experience required to operate/use this technology/innovation (*Identify the career pathway*).

5. Why should students explore a career in primary industries?













* AUSTRALIAN CURRICULUM CONTENT

PRIMARY

Foundation

- Explore how familiar products, services and environments are designed by people (AC9TDEFK01)
- Explore the ways people make and use observations and questions to learn about the natural world (AC9SFH01)

Year 1- 2

- Identify how familiar products, services and environments are designed and produced by people to meet personal or local community needs and sustainability (AC9TDE2K01)
- Explore how plants and animals are grown for food, clothing and shelter (AC9TDE2K03)
- Describe how people use science in their daily lives, including using patterns to make scientific predictions (AC9S1H01)
- Describe how people use science in their daily lives, including using patterns to make scientific predictions (AC9S2H01)

Year 3-4

- Examine design and technologies occupations and factors, including sustainability, that impact on the design of products, services and environments to meet community needs (AC9TDE4K01)
- Describe the ways of producing food and fibre (AC9TDE4K03)
- Consider how people use scientific explanations to meet a need or solve a problem (AC9S3H02)
- Consider how people use scientific explanations to meet a need or solve a problem (AC9S4H02)

Year 5- 6

- Explain how people in design and technologies occupations consider competing factors including sustainability in the design of products, services and environments (AC9TDE6K01)
- Explain how and why food and fibre are produced in managed environments (AC9TDE6K03)
- Investigate how scientific knowledge is used by individuals and communities to identify problems, consider responses and make decisions (AC9S5H02)
- Investigate how scientific knowledge is used by individuals and communities to identify

problems, consider responses and make decisions (AC9S6Ho2)



NATIONAL AG WEEK 2023 DIGITAL LEARNING KIT









AUSTRALIAN CURRICULUM CONTENT 0

SECONDARY

Year 7-8

• Analyse how food and fibre are produced in managed environments and how these can

- become sustainable (AC9TDE8K04)
- Analyse the impact of innovation and the development of technologies on designed solutions for global preferred futures (AC9TDE8K02)
- Analyse how people in design and technologies occupations consider ethical and sustainability factors to design and produce products, services and environments (AC9TDE8K01)
- Examine how proposed scientific responses to contemporary issues may impact on society and explore ethical, environmental, social and economic considerations (AC9S7H03)
- Examine how proposed scientific responses to contemporary issues may impact on society and explore ethical, environmental, social and economic considerations (AC9S8H03)

Year 9-10

- Analyse how people in design and technologies occupations consider ethical, security and sustainability factors to innovate and improve products, services and environments (AC9TDE10K01)
- Analyse the impact of innovation, enterprise and emerging technologies on designed solutions for global preferred futures (AC9TDE10K02)
- Analyse and make judgements on the ethical, secure and sustainable production and marketing of food and fibre enterprises (AC9TDE10K04)
- Investigate how advances in technologies enable advances in science, and how science has contributed to developments in technologies and engineering (AC9S9H02)
- Examine how the values and needs of society influence the focus of scientific research (AC9S9H04)
- Investigate how advances in technologies enable advances in science, and how science has contributed to developments in technologies and engineering (AC9S10H02)
- Examine how the values and needs of society influence the focus of scientific research

(AC9S10H04)



NATIONAL AG WEEK 2023 DIGITAL LEARNING KIT









Lauren Kinsey

OPERATIONS FORESTER VICFORESTS

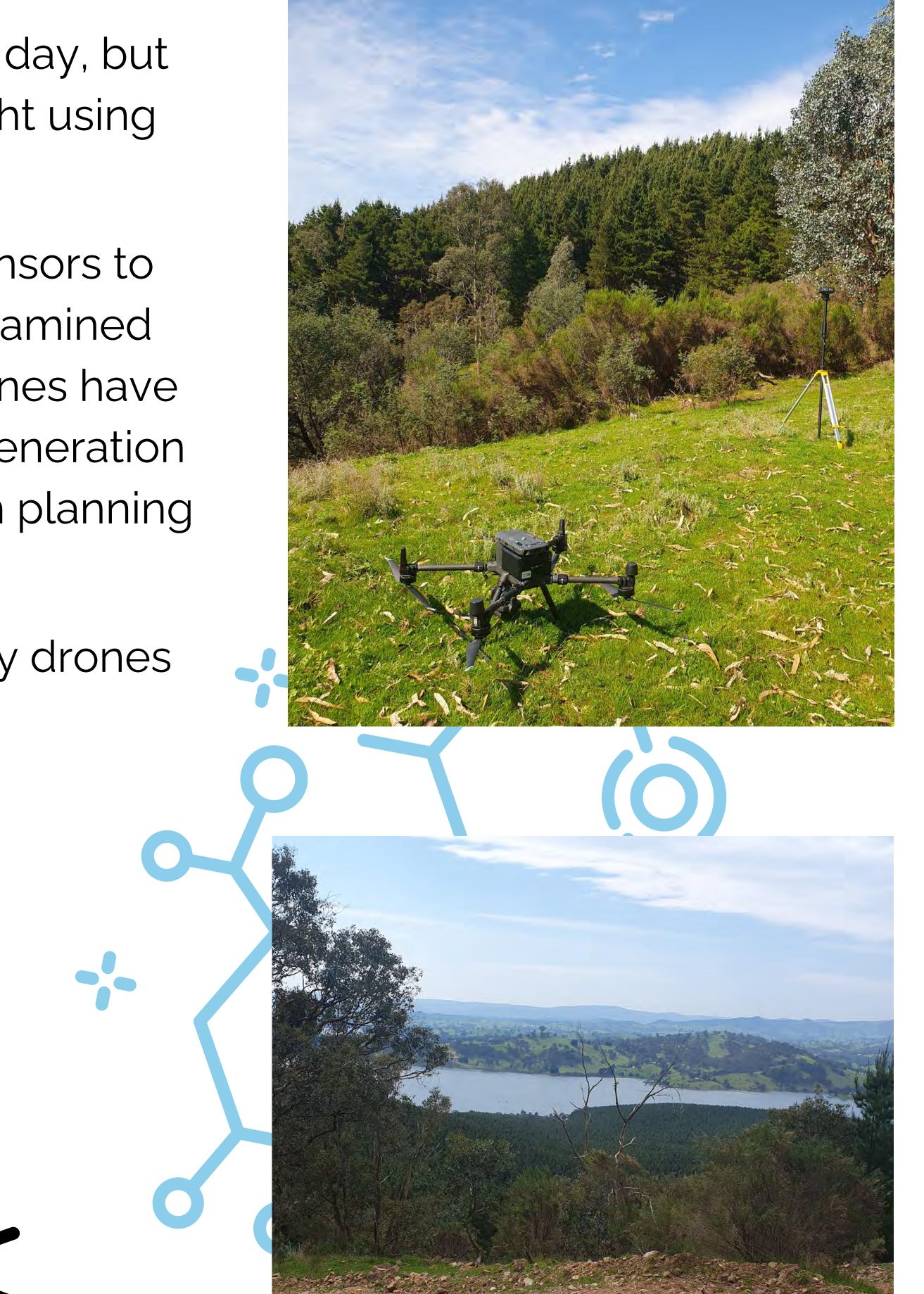


RESOURCE SUMMARY

Learn about Lauren's role as Operations Forester, which involves managing harvesting contractors and working with drones to conduct surveys of flora and fauna in forests. Hear how technology and innovation have improved daily operations, the safety of workers, and survey methods of plants and animals in an area.


Traditionally, forestry tasks were performed on foot during the day, but now can be more efficiently carried out during the day and night using drones.

Learn how drones operate above the tree line and use heat sensors to detect the heat signatures of animals. This imagining is then examined by a Biologist who identifies the species and their habitats. Drones have the ability to detect fallen trees from storm events and the regeneration rates of the forest after harvesting. This information assists with planning forestry processes, and the future sustainability of the forests.




Lauren describes the training and accreditation processes to fly drones and the exciting opportunities to learn new technologies and innovations.

ACCESS THE RESOURCES BY CLICKING ON THE LINKS BELOW.



PRIMARY VIDEO SECONDARY VIDEO

















Mia Cassidy

FORESTER HURFORD HARDWOOD, NORTHERN NSW






RESOURCE SUMMARY

Learn how forester Mia Cassidy uses technology, such as a laser heighter, to improve operations and assessments in plantation forests. In the past, measuring tree height was performed manually and was time-consuming, potentially dangerous, and was often inaccurate. This device has improved the accuracy, ease and speed of collecting data throughout a season or over the trees' lifespan.

The laser heighter allows many heights to be taken very quickly to provide improved data about how trees grow based on management practices. This data will be used for comparison in the future and to inform management and production decisions to meet the needs of the market and society.



ACCESS THE RESOURCES BY CLICKING ON THE LINKS BELOW.



PRIMARY VIDEO SECONDARY VIDEO





NATIONAL AG WEEK 2023 DIGITAL LEARNING KIT










Rebecca Cherry

WOOD QUALITY ENGINEER HYNE TIMBER, QLD







RESOURCE SUMMARY

Learn how Rebecca Cherry's diverse role as a wood quality engineer allows her to implement innovations, analyse data, and solve problems to ensure the production of high quality, sustainable timber products.

Hear how the introduction of a vision scanning grading system used to grade structural timber has improved efficiency and safety in the timber grading process. Learn about the importance of categorising timber based on its structural properties and the ways the vision scanning grading system helps to optimise the amount of high quality timber produced, reducing waste and ensuring greater product consistency to meet the needs of consumers.



ACCESS THE RESOURCES BY CLICKING ON THE LINKS BELOW.



PRIMARY VIDEO SECONDARY VIDEO

















ATTRIBUTION, CREDIT & SHARING



This resource was produced by Primary Industries Education Foundation Australia (PIEFA) in collaboration with our member organisations. Primary Industries Education Foundation Australia's resources support and facilitate effective teaching and learning about Australia's food and food industries. We are grateful for the support of our industry and member organisations for assisting in our research efforts and providing industry-specific information and imagery to benefit the development and accuracy of this educational resource.



While reasonable efforts have been made to ensure that the contents of this educational resource are factually correct, PIEFA and our member organisations do not accept responsibility for the accuracy or completeness of the contents and shall not be liable for any loss or damage that may be occasioned directly or indirectly from using, or reliance on, the contents of this educational resource.

Schools and users of this resource are responsible for generating their own risk assessments and for their own compliance, procedures and reporting related to the use of animals, equipment and other materials for educational purposes.

This work is licensed under Creative Commons BY-NC 4.0.



To view a copy of this license, visit: <u>http://creativecommons.org/licenses/by-nc/4.0/</u>

